Check for updates

Strategic roadmap to assess forest vulnerability under air pollution and climate change

Alessandra De Marco¹ Pierre Sicard² | Zhaozhong Feng³ | Evgenios Agathokleous³ | Rocio Alonso⁴ | Valda Araminiene⁵ | Algirdas Augustatis⁶ | Ovidiu Badea^{7,8} | James C. Beasley⁹ | Cristina Branquinho¹⁰ | Viktor J. Bruckman¹¹ | Alessio Collalti¹² | Rakefet David-Schwartz¹³ | Marisa Domingos¹⁴ | Enzai Du¹⁵ | Hector Garcia Gomez⁴ | Shoji Hashimoto¹⁶ | Yasutomo Hoshika¹⁷ | Tamara Jakovljevic¹⁸ | Steven McNulty¹⁹ | Elina Oksanen²⁰ | Yusef Omidi Khaniabadi²¹ | Anne-Katrin Prescher²² | Costas J. Saitanis²³ | Hiroyuki Sase²⁴ | Andreas Schmitz²⁵ | Gabriele Voigt²⁶ | Makoto Watanabe²⁷ | Michael D. Wood²⁸ | Mikhail V. Kozlov²⁹ | Elena Paoletti¹⁶

¹ENEA, CR Casaccia, SSPT-PVS, Rome, Italy

²ARGANS, Biot, France

⁵Lithuanian Research Centre for Agriculture and Forestry, Kaunas, Lithuania

⁶Faculty of Forest Sciences and Ecology, Vytautas Magnus University, Kaunas, Lithuania

- ⁷ "Marin Drăcea" National Institute for Research and Development in Forestry, Voluntari, Romania
- ⁸Faculty of Silviculture and Forest Engineering, "Transilvania" University, Braşov, Romania

⁹Savannah River Ecology Laboratory and Warnell School of Forestry and Natural Resources, University of Georgia, Aiken, South Carolina, USA

¹⁰Centre for Ecology, Evolution and Environmental Changes, Faculdade de Ciências, Universidade de Lisboa, Lisbon, Portugal

¹¹Commission for Interdisciplinary Ecological Studies, Austrian Academy of Sciences, Vienna, Austria

¹²Forest Modeling Lab., ISAFOM-CNR, Perugia, Italy

¹³Institute of Plant Sciences, ARO–Volcani Center, Rishon LeTsiyon, Israel

¹⁴Instituto de Botanica, Nucleo de Pesquisa em Ecologia, Sao Paulo, Brazil

¹⁵Faculty of Geographical Science, Beijing Normal University, Beijing, China

¹⁶Department of Forest Soils, Forestry and Forest Products Research Institute, Tsukuba, Japan

¹⁷IRET-CNR, Sesto Fiorentino, Italy

¹⁸Croatian Forest Research Institute, Jastrebarsko, Croatia

¹⁹USDA Forest Service, Research Triangle Park, USA

²⁰Department of Environmental and Biological Sciences, University of Eastern Finland, Joensuu, Finland

²¹Department of Environmental Health Engineering, Industrial Medial and Health, Petroleum Industry Health Organization (PIHO), Ahvaz, Iran

²²Thuenen Institute of Forest Ecosystems, Eberswalde, Germany

²³Lab of Ecology and Environmental Science, Agricultural University of Athens, Athens, Greece

²⁴Ecological Impact Research Department, Asia Center for Air Pollution Research (ACAP), Niigata, Japan

²⁵State Agency for Nature, Environment and Consumer Protection of North Rhine-Westphalia, Recklinghausen, Germany

²⁶r.e.m. Consulting, Perchtoldsdorf, Austria

²⁷Institute of Agriculture, Tokyo University of Agriculture and Technology (TUAT), Fuchu, Japan

²⁸School of Science, Engineering and Environment, University of Salford, Salford, UK

²⁹Department of Biology, University of Turku, Turku, Finland

This is an open access article under the terms of the Creative Commons Attribution License, which permits use, distribution and reproduction in any medium, provided the original work is properly cited.

© 2022 The Authors. Global Change Biology published by John Wiley & Sons Ltd.

³Key Laboratory of Agro-Meteorology of Jiangsu Province, School of Applied Meteorology, Nanjing University of Information Science & Technology, Nanjing, China ⁴Ecotoxicology of Air Pollution, CIEMAT, Madrid, Spain

Alessandra De Marco, ENEA Casaccia, Via Anguillarese 301, 00123 Rome, Italy. Email: alessandra.demarco@enea.it

Funding information

Academy of Finland, Grant/Award Number: 276671, 311929 and 316182; European Commission, Grant/Award Number: LIFE15 ENV/IT/000183, LIFE19 ENV/FR/000086 and LIFE20 GIE/ IT/000091; JST SICORP, Grant/Award Number: JPMJSC16HB; US Department of Energy, Grant/Award Number: DE-EM0005228

Abstract

Although it is an integral part of global change, most of the research addressing the effects of climate change on forests have overlooked the role of environmental pollution. Similarly, most studies investigating the effects of air pollutants on forests have generally neglected the impacts of climate change. We review the current knowledge on combined air pollution and climate change effects on global forest ecosystems and identify several key research priorities as a roadmap for the future. Specifically, we recommend (1) the establishment of much denser array of monitoring sites, particularly in the South Hemisphere; (2) further integration of ground and satellite monitoring; (3) generation of flux-based standards and critical levels taking into account the sensitivity of dominant forest tree species; (4) long-term monitoring of N, S, P cycles and base cations deposition together at global scale; (5) intensification of experimental studies, addressing the combined effects of different abiotic factors on forests by assuring a better representation of taxonomic and functional diversity across the \sim 73,000 tree species on Earth; (6) more experimental focus on phenomics and genomics; (7) improved knowledge on key processes regulating the dynamics of radionuclides in forest systems; and (8) development of models integrating air pollution and climate change data from long-term monitoring programs.

KEYWORDS

air pollution, climate change, forest ecosystem, forest nutrients, forest research roadmap, forest vulnerability, radioactivity

1 | INTRODUCTION

Forests cover ~30% of the world's land surface. store 45% of terrestrial carbon (Bonan, 2008), and are home to 80% of global terrestrial biodiversity (IUCN, 2021). Sustainable socioeconomic development depends on the proper management of natural resources, including forest ecosystems (Badea et al., 2013). Air pollution and climate change have major impacts on and complex interactions with forest health and productivity (Augustaitis & Bytnerowicz, 2008; Kozlov et al., 2009). For example, tropospheric ozone (O₃), which is both a phytotoxic gas and a radiative forcer (Myhre et al., 2013), and nitrogen deposition (Du & de Vries, 2018), which causes forest decline due to acidification (Augustaitis et al., 2010) and changes in the frequency and intensity of climatic extremes (e.g., heat waves, rainfall, wind storms), may impact the structure, composition, and functioning of terrestrial ecosystems. These impacts can directly influence carbon cycling and its feedback to the climate system (Frank et al., 2015; Matyssek et al., 2012; Paoletti et al., 2007; Serengil et al., 2011; Sicard et al., 2020).

The future of global forests is a subject of public and political concern due to extensive forest degradation worldwide (Hao et al., 2018; Liu et al., 2018). Recently, environmental pollution was identified as one of the five main drivers of biodiversity loss (European Commission, 2020). Although environmental pollution is an integral part of global change (Dale et al., 2000), most of the research addressing the biotic effects of climate change do not consider this issue. Furthermore, most studies on both the distribution of pollutants and the biotic effects of pollution have neglected the issue of climate change (Sicard, Augustaitis, et al., 2016). As a result, studies exploring the combined effects of air pollution and climate change remain uncommon.

A Web of Science search conducted in June 2021 identified only 74 peer-reviewed articles containing the keywords "climat" and pollut*" and "tree* or forest*" in the title, 59 of which were relevant research papers (Figure S1): In all, 11 studies used modeling to explore the combined effects of air pollution and climate, 27 studies were based on observations of forest health in either spatial or temporal gradients of air pollution and climate, and only one reported the outcomes of a field experiment. The low number of experimental studies with factorial design involving both airborne pollutants and climate is alarming because it hampers our ability to identify causeand-effect relationships as well as to decipher the mechanisms underlying the combined or interactive effects of pollution and climate on the health of individual trees and forest ecosystems. As a result, the quality of our predictions of the combined effects of climate change and air pollution on future forest health is uncertain. To respond to this global challenge, here we critically review the current knowledge (and gaps) on air pollution and climate interactions in forests, identify key research priorities, and suggest a strategic roadmap for future studies.

2 | ASSESSING AIR POLLUTION: RESEARCH INFRASTRUCTURES AND METHODOLOGIES FOR FOREST MONITORING

Regional and national air quality directives and emissions control policies (e.g., Japanese Air Pollution Control Act 1968/1970; European Council Directive 2008/50/EC; United States Federal Register, 2015) led to the development of air quality monitoring stations. Monitoring data are collated within national or regional databases, such as the Acid Deposition Monitoring Network in East Asia, the European Environment Agency Airbase system, and the Australia Air Quality Network (AUSAQN; Schultz et al., 2017). Despite efforts to monitor air quality in South America, the spatial distribution of monitoring stations is still heterogeneous and insufficient to represent the pollutant levels (Peláez et al., 2020).

Coordinated research networks of long-term experimental forest sites integrating monitoring and state-of-the-art methodological and conceptual research to assess air pollution and global change effects are not distributed in a way that represents all forest ecosystem types over the globe. Long-term forest monitoring and infrastructure networks are running regionally and worldwide, even overlapping each other in their geographic expansions, and are likely to further expand in the future. Here, we introduce some of the largest networks of experimental forest sites, their research aims and methodologies, and explore their capacities in view of the *Supersite* definition (Mikkelsen et al., 2013).

International Long-Term Ecological Research (ILTER) is a "network of networks" with research sites located in a wide array of ecosystems aimed at developing a global understanding of environmental change while also covering socioeconomical aspects (known as LTSER). Expertise warrants the collection, management, and analysis of spatiotemporally diverse datasets, such as DEIMS (Drupal Ecological Information Management System), a central platform providing information on sites and networks with ecological long-term monitoring and experimentation at European and global scales. Currently, ILTER encompasses 39 countries which together operate more than 600 sites (Maass et al., 2016). Some sites maintain advanced continuous measurements, such as tower-based eddy covariance assessments of CO₂ and H₂O fluxes. The ILTER network includes the Terrestrial Ecosystem Research Network (TERN), established in Australia, which provides a comprehensive metadata portal containing information on continental scale datasets of measurements describing fauna, flora, terrestrial ecosystems, ecological dynamics, land surfaces, soils, agricultural ecosystems, coasts, climate observations and fluxes (Karan et al., 2016). Similarly, the Chinese National Ecosystem Research Network (CNERN) is an integrated platform of field stations supervised by various Chinese ministries. CNERN represents a science and technology system that conducts network observation and experimentation across China's ecosystems, cutting across governmental departments, industrial sectors, regions, and jurisdictions, and seeks to integrate observation equipment and data resources and standardize research methods, tools,

and protocols. As a result, CNERN serves as a nexus for national ecological research, promotes data sharing, and creates an educational center and collaborative base for ecological research. ILTER networks are also present in Korea and Taiwan.

Another "network of regional networks" is represented by FLUXNET, which is coordinating regional and global analyses conducted at micrometeorological tower sites (eddy covariance) to investigate the exchanges of carbon dioxide (CO₂), water vapor, and energy between terrestrial ecosystems and the atmosphere (Pastorello et al., 2020). FLUXNET is divided into regional networks, for example, the European Integrated Carbon Observation System Research Infrastructure (ICOS RI) with more than 100 measuring stations including 32 forest stations. In 2021, more than 800 sites worldwide were operated on a long-term and continuous basis within this network. Habitats included in this monitoring framework include temperate conifer and broadleaf (deciduous and evergreen) forests, tropical and boreal forests, crops, grasslands, chaparral, wetlands, and tundra.

In Europe, the International Co-operative Programme on Assessment and Monitoring of Air Pollution Effects was launched in 1985 under the United Nations Convention on Long-Range Transboundary Air Pollution (CLRTAP), with several units including ICP Forests (Michel et al., 2018), ICP Vegetation, ICP Modelling and Mapping, and ICP Integrated Monitoring (Lundin & Forsius, 2004). Networks of monitoring stations are established within this framework that continuously assess ecosystem responses to air pollution and develop the associated modeling and assessment methods (Forsius et al., 2021). ICP Forests currently monitor forest conditions in Europe at two intensities: Level I is based on around 6000 observation plots within a systematic transnational grid of 16×16 km². Level II comprises around 800 plots in selected forest ecosystems for clarifying cause-effect relationships, and also assesses foliar and soil chemistry, tree growth, and conditions of ground vegetation. Approximately 41 sites, depending on the parameters, also monitor ambient air quality and meteorology.

ForestGEO is a global network of scientists and forest research sites dedicated to advancing long-term study of the world's forests, dedicated to the study of tropical and temperate forest function and diversity. The multi-institutional network comprises 73 forest research sites across the Americas, Africa, Asia, Europe, and Oceania. ForestGEO monitors the growth and survival of approximately 6 million trees and nearly 13,000 species that occur in the forest research sites. This network also supports initiatives to monitor attributes such as climate, carbon flux, vertebrates, insects, and soil microorganisms. ForestGEO increases scientific understanding about the potential effects of climate change on ecosystems, which is a priority of the US Climate Change Science Program and highlighted by the Intergovernmental Panel on Climate Change (IPCC) Working Group II. Because of ForestGEO's extensive biological monitoring, unique databases, and the partners' expertise, it promises to enhance society's ability to evaluate and respond to the impacts of global climate change. To date, unfortunately, the distribution of forest monitoring sites within ForestGEO appears non-homogeneous (Figure 1).

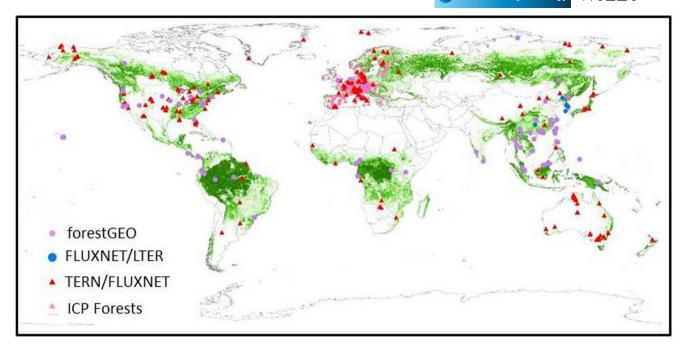


FIGURE 1 Distribution of the most relevant monitoring network over the forested areas of the globe.

Indeed, boreal and tropical forests are less represented among monitoring sites and there is a disproportionate number of monitoring sites in the Northern Hemisphere (NH), particularly in Europe, and fewer sites in the Southern Hemisphere (SH).

The aforementioned monitoring networks may benefit from data derived through remote sensing measurements (Lechner et al., 2020). Remotely sensed imagery provides a synoptic view, and is potentially available everywhere at a large range of spatial and temporal scales with a high degree of homogeneity. Furthermore, remote imagery provides digital images that can easily be integrated with other spatial datasets in a geographic information system, and per unit area remote sensing is an inexpensive way to acquire data. The most used remote sensing sensors for assessing and monitoring forest conditions are those on-board satellites, followed by airborne (including Unmanned Aerial Vehicles) and terrestrial systems, or a combination of these platforms (Torres et al., 2021). Previous studies have demonstrated the utility of optical remote sensing for assessing a variety of forest health indices, and are commonly used in forest monitoring activities (Curran et al., 1992; Huang et al., 2019; Parent & Verbyla, 2010). Landsat satellite images are still the most widely used Earth Observation (EO) data in forest health studies (Torres et al., 2021), which provide continuous time series data from the 1970s (i.e., Landsat 1 mission) until today (i.e., Landsat 8). Access to Landsat images has been free since 2008, and the recently launched Landsat 9 (September 2021) will be publicly available in early 2022.

In addition to Landsat imagery, imagery from sentinel missions from the European Space Agency is also particularly important for forest monitoring because of their high spatial and temporal resolution. Furthermore, the availability of both active (Sentinel-1) and passive (Sentinel-2) sensors might increase the precision of previous analytical methods that rely primarily on optical reflectance indices. Similarly, forest health monitoring studies are increasingly using Synthetic Aperture Radar (SAR) sensors. For example, C-band data are sensitive to variations of Leaf Area Index, which are connected to defoliation and hence forest status (Manninen et al., 2003; Stankevich et al., 2017). SAR sensors are advantageous not just because of their sensitivity to forest structural changes (Dobson et al., 1992; Harrell et al., 1995; Le Toan et al., 1992), but also because of their ability to monitor the water content of the tree canopy (Dobson et al., 1992; Harrell et al., 1995; Le Toan et al., 1992).

Specific remote sensing techniques that merge different spatial, spectral, radiometric, and temporal resolutions are being increasingly used to reduce data gaps and to characterize forest ecosystems (Lausch et al., 2018). For example, Rogers et al. (2018) demonstrated the potential of derived products based on Landsat, Advanced Very High-Resolution Radiometer (AVHRR), and MODIS (Moderate Resolution Imaging Spectroradiometer) data to detect early signals of tree mortality. Modeling various biophysical indicators based on aerial or ground-based LiDAR data can further expand the portfolio of remote sensing-derived data, or at the very least allow their validation in a more efficient manner than by means of traditional monitoring and inventory. In this regard, a fusion of satellite spectral data (e.g., Sentinel-2) and LiDAR data (Global Ecosystem Dynamics Investigations) could be the next step for global drought-induced tree mortality assessment (Huang et al., 2019). More recently, the Copernicus air-pollution monitoring satellite dedicated to trace gasses assessment, such as O₃, NO₂, SO₂, formaldehyde (HCHO), CO, and CH₄ (Sentinel-5-Precursor/TROPOMI; Inness et al., 2019), has been used for tracking pollution events and pollution sources (Mesas-Carrascosa et al., 2020). By merging classical monitoring techniques and state-of-the-art remote sensing, long-term studies are facilitated (Tănase et al., 2019). Remote sensing use should be

WILEY- Global Change Biology

expanded to vulnerable regions or ecosystem types which need special protection from climate change and air pollution.

Highly instrumented forest research infrastructures (supersites) provide long-term data series and promote integration of research communities in a transcontinental collaboration network (Fischer et al., 2011). For these supersites, the use of forest inventory data together with remote sensing and EO data can provide valuable information on forest condition (Hartmann et al., 2018). As new forest change detection algorithms based on EO sensors are developed, they can be validated using data from long-term monitoring networks (Rodman et al., 2021).

To understand climate change and weather extremes, it is important to have observations of the Earth system going back as far as possible in time. Reanalysis combines past short-range weather forecasts with observations through data assimilation (Uppala et al., 2005). The process mimics the production of day-to-day weather forecasts. Reanalyses are usually produced at lower resolution than current weather forecasts, and they use the same moderndata assimilation system and forecasting model throughout the reanalysis period. The latest European Centre for Medium-Range Weather Forecasts (ECMWF) reanalyses are produced through the EU-funded Copernicus Climate Change Service (C3S). Forecasts are freely available through the C3S Climate Data Store. The most recent ECMWF reanalysis dataset is the ERA5 Back Extension, providing data from 1950 to 1978. The Copernicus Atmosphere Monitoring Service (CAMS) provides continuous data and information on atmospheric composition. The service describes the current situation.

forecasts the situation a few days ahead, and analyses consistently retrospective data records for recent years. CAMS supports many applications in a variety of domains including health, environmental monitoring, renewable energies, meteorology, and climatology. CAMS monitors and forecasts European air quality and worldwide long-range transport of pollutants.

3 | ELEMENT DEPOSITION IN GLOBAL FORESTS

Various substances emitted from natural or anthropogenic sources flow from the atmosphere into forest ecosystems by either wet or dry deposition (Tørseth et al., 2012). Atmospheric deposition may be harmful or beneficial for trees and other plants (Figure 2). Sulfur (S) and nitrogen (N) compounds may function as either nutrients or stressors for forests, even though they are derived from anthropogenic air pollutants, such as sulfur oxides (SO,), nitrogen oxides (NO_v), and ammonia (NH₃; Duan et al., 2016; Oksanen & Kontunen-Soppela, 2021). When traveling through the canopy, acid deposition can cause direct damage to plant leaves (Du et al., 2017). When deposited to the forest floor, N and S compounds are identified as a cause of acidification and eutrophication (or N saturation) of forest ecosystems (de Vries, 2021). Moreover, certain amounts of phosphorus (P) and basic cations, such as calcium (Ca^{2+}) and magnesium (Mg²⁺), acting in forests as nutrients, are also derived from anthropogenic emissions (Du et al., 2016, 2018). Climate change may

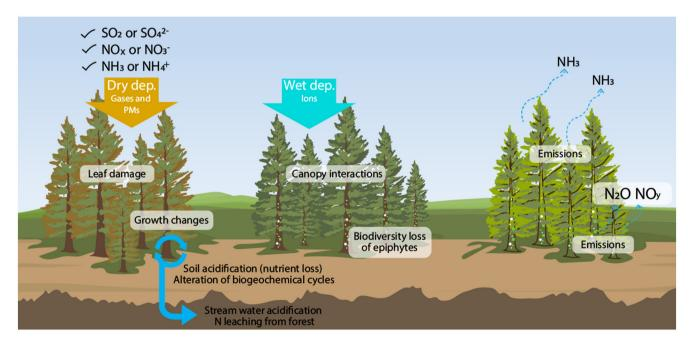


FIGURE 2 Main interactions of forest ecosystems with sulfur (S) and nitrogen (N) compounds. They may function as either stressors (S) or nutrients (N), even when they are derived from anthropogenic air pollutants, such as sulfur oxides (SOx), nitrogen oxides (NOx), and ammonia (NH₃), with direct effects on forest canopy (Du et al., 2017) and indirect effects on acidification (Augustaitis et al., 2010) and eutrophication (de Vries, 2021) including impacts on biodiversity (Clark et al., 2013), growth (Du et al., 2018), volatile emissions (Hansen et al., 2017; Liu & Greaver, 2009; Mushinski et al., 2019; Schindler et al., 2020; Xie et al., 2018), and biogeochemistry (Gaudio et al., 2015; Nakahara et al., 2010).

5067

directly or indirectly affect the roles of these substances in forest ecosystems (e.g., Mitchell & Likens, 2011; Nakahara et al., 2010).

Atmospheric deposition, especially of S and N compounds, has declined over the last three decades (Sicard, De Marco, et al., 2016; Tørseth et al., 2012; Zhong et al., 2020), despite many developing nations still lacking effective SO₂ emission controls. In Europe, deposition of S and N peaked in the late 1970s and in the 1980s, respectively (Engardt et al., 2017). In North America, deposition of S and N peaked in the early 1970s and mid-1990s, respectively (Mitchell & Likens, 2011), when NH₃ emission became more important (Du, 2016). In South America, most average daily concentrations of SO₂ are below the World Health Organization air quality guidelines (Peláez et al., 2020), and global atmospheric S deposition is lower than in Europe, Asia, the United States, and Africa (Gao et al., 2018), ranging around $4.96 \pm 3.45 \text{ kgSha}^{-1} \text{ a}^{-1}$. In Asia, emissions of SO₂ and NO, significantly increased from the early 1980s to the early 2000s (Ohara et al., 2007), 20 or 30 years later than in Europe and the United States. The emissions of SO₂ and NO_x in China peaked in 2006 (Lu et al., 2011) and 2011-2012 (Zheng et al., 2018), respectively, and thereafter started decreasing. In China, emissions of NH₃ reached a plateau in 1996 (Kang et al., 2016), although a gradual increase in NH₃ emissions in Asia (including China) was observed as of 2015 (Kurokawa & Ohara, 2020). A recent global analysis combined inventory and modeling data to confirm that the total annual NO, emissions finally stopped increasing in 2013, largely due to strict control measures taken in China in recent years (Huang et al., 2017). However, SO₂ emissions in India overtook those in China in 2016 (Li et al., 2017), and thus a focus should be placed on monitoring atmospheric deposition in India and other developing countries. Major air pollutants have been changing with industrialization in each region, from SO_2 to NO_x and NH_3 . With temporal changes of major pollutants relative to industrialization, acidification, photochemical formation of ozone, and excess N deposition appeared in sequence as problems for forest ecosystems, as seen in the changes of main causes of tree and forest decline in Northeast Asia (Takahashi et al., 2020). Thus, emission reduction of S and/or N has been reflected gradually by the conditions of forest ecosystems.

In Europe and the United States, reduced S deposition resulted in long-term declines in SO_A^{2-} concentrations in soil solutions (Berger et al., 2016; Johnson et al., 2018) and freshwater (Garmo et al., 2014; Vuorenmaa et al., 2017). However, since S compounds are retained in forest ecosystems and released with changing environmental conditions, changes in S leaching do not necessarily occur at the same time as S deposition changes. Therefore, S output in forest catchments often exceeds the atmospheric input due to legacy S pools derived from past deposition (Vuorenmaa et al., 2017) or due to changing climate (Mitchell & Likens, 2011), which might delay recovery from acidification. In Asia, much of the deposited atmospheric SO_4^{2-} seems to be retained in forest soils (Duan et al., 2016; Sase et al., 2019), which may imply a future risk of soil acidification under changing climate. In fact, SO_4^{2-} concentrations and pH of river waters are related to the S emission/deposition rate (Duan et al., 2011; Qiao et al., 2016; Sase et al., 2017, 2021). To understand the S cycle

in forest ecosystems, targeted studies on deposition trend and changing climate are required (e.g., Mitchell & Likens, 2011; Sase et al., 2019, 2021; Vuorenmaa et al., 2017).

Air pollution abatement may also reduce atmospheric inputs of base cations (Tørseth et al., 2012), as reported for forest soil solutions (Johnson et al., 2018) and freshwaters (Garmo et al., 2014; Stoddard et al., 1999). Base cation nutrients in China forests neutralized on average 76% of the potential acid load due to acid deposition during 2001–2015 (Du et al., 2018). Thus, base cation deposition should be monitored simultaneously along with S and N deposition as already done by several networks globally to assess nutrient status and recovery from acidification in forest ecosystems.

Excess N inputs from the atmosphere have been disturbing biogeochemical cycles in forest ecosystems (e.g., Aber et al., 1989; Nakahara et al., 2010). With reduction in total N deposition mainly due to NO_x emissions, an improvement is expected in the NH. However, high levels of NH₃ deposition are still concerning because NH_{q} emissions have not clearly reduced in many of the regions as described above. Moreover, since emissions of SO₂ and NO_x have been reduced resulting in significant decline of particulate formation (such as $(NH_4)_2SO4$ and NH_4NO_3), air concentrations of NH_3 have been increasing and accordingly more localized NH₃ deposition was identified in the United States (Butler et al., 2016). Even though regional N deposition has gradually decreased, ecosystem responses to N deposition appeared to show some degree of hysteresis (Gilliam et al., 2019). In fact, there was no large-scale response in understory vegetation, tree growth, or vitality to reduction of N deposition in Europe, while a decline in NO_3^- concentrations in soil solutions and foliar N concentrations were partly observed (Schmitz et al., 2019). In Asia, three decades of increase in N deposition in China have exerted significant impacts on soil and water acidification, understory biodiversity, forest growth, and carbon sequestration (Qiao et al., 2016; Tian et al., 2018). However, recovery from acidification and N saturation has already started following a reduction in N deposition in Japan (Sase et al., 2019), where high S and N deposition and climatic anomalies caused acidification and N saturation in the 1990s (Nakahara et al., 2010). Nitrogen leaching from forest ecosystems is controlled not only by N deposition, but also by various factors, including tree age, forest management, climate, and other limiting nutrients such as phosphorus. Moreover, emissions of NH₃ (e.g., Hansen et al., 2017), N₂O (e.g., Schindler et al., 2020; Xie et al., 2018), and NOy (as $NO + NO_2 + HONO$; e.g., Mushinski et al., 2019) as well as microbial nitrification rate (e.g., Fang et al., 2015) in forest areas should be taken into consideration for actual N fluxes. Since N deposition may increase gas N emissions from ecosystems (e.g., Xie et al., 2018), a comprehensive study considering bilateral N fluxes (both deposition and emission) should be promoted to evaluate whether a forest ecosystem is a sink or source of reactive N species.

The analysis of N dynamics in Latin America is complex, due to the enormous diversity of unmanaged and managed ecosystems, including arid deserts as well as temperate and tropical forests. Cunha-Zeri and Ometto (2021) stated the major input of N in Latin WILEY- Clobal Change Biology

American countries over the past decades occurred via natural biological fixation, compared to anthropic sources (fertilizers and fossil fuel combustion). Nevertheless, human activities have currently changed the N cycle of natural ecosystems in Latin America. For instance, the conversion of unmanaged land to agriculture increased biological N fixation up to twofold (Reis et al., 2020). Although the highest total N deposition occurs in eastern and southern China, Japan, Eastern US, and European forests, the highest dry deposition occurs in tropical forests (Schwede et al., 2018). For instance, dry N deposition into the Atlantic Forest in the city of São Paulo (Brazil) can exceed the critical N load found for most forests (Souza et al., 2020).

Because of the continued increase in NH_3 emission in some regions (e.g., Kurokawa & Ohara, 2020) and stagnating values in others (Maas & Grennfelt, 2016), N deposition is a pervasive issue that impacts forest ecosystems. In addition, even relatively low levels of N deposition affect the mycorrhizal association of trees (Lilleskov et al., 2019; van der Linde et al., 2018) and may affect biodiversity of sensitive species, such as lichens (Giordani et al., 2014). The magnitude and consequences of these human-induced changes in plantsoil-microbe interactions as well as potential pathways for recovery are currently open questions.

Moreover, excess N deposition may induce an imbalance of nutrient ratios, such as N:P ratio (Krüger et al., 2020; Sardans et al., 2016). However, the observational data on atmospheric P deposition are still limited for forest areas (e.g., Chiwa, 2020; Du et al., 2016) and N-P imbalances have been reported from various regions (Boccuzzi et al., 2021; Krüger et al., 2020; Peñuelas et al., 2013). Taking into account the global pattern of N and P limitation in forest areas (Du et al., 2020), N and P deposition should be monitored together. Both N and P cycles are listed as important Earth-system processes in the concept of "Planetary boundaries" with N cycle already transgressing its boundary (Rockström et al., 2009; Steffen et al., 2015).

Climate has an important role in regulating the global patterns of terrestrial N and P limitation (Du et al., 2020). Specifically, there is a shift from relative P to N limitation at lower mean annual temperature, temperature seasonality, mean annual precipitation, and higher precipitation. Future climate change will likely reshape the spatial pattern of nutrient limitation. For instance, climate warming will improve N availability at mid-to-high latitudes via increasing biological N fixation and N mineralization (Zaehle et al., 2010). Moreover, growth stimulation by rising atmospheric CO₂ concentration ([CO₂]) will increase nutrient demand and, in turn, result in greater nutrient limitation (Collalti et al., 2018; Wieder et al., 2015). The changing nutrient status under climate change will likely interact with the effects of S and N deposition and thus they should be considered simultaneously when projecting future forest dynamics.

4 | GROUND-LEVEL OZONE IMPACTS

Background O_3 concentrations have increased throughout the last century due to the rising anthropogenic emissions of O_3 precursors

from fossil fuel and biomass burning (Cooper et al., 2014; Monks et al., 2015), although volatile organic compounds (VOCs) also are major precursors (Wei et al., 2014). Despite the decreasing trend of other air pollutants in the last decades (e.g., S and N compounds, heavy metals), global-scale background O_3 concentrations increased (Jakovljević et al., 2021; Sicard, 2021), but slight regional-scale decreases in peak concentrations were observed (Schaub et al., 2018). Thus, O_3 is nowadays one of the main phytotoxic air pollutants with the potential to affect forest ecosystems worldwide (Agathokleous et al., 2020; Bytnerowicz et al., 2016; De Marco et al., 2020; Feng, Shang, Gao, et al., 2019; Sicard, Augustaitis, et al., 2016).

Ozone burdens are higher in the Northern (O_3 mean concentration 35–50 ppb) than in the SH (O_3 mean concentration <20 ppb; Sicard et al., 2017). For example, widespread O_3 -induced visible injury, a specific damage associated with O_3 exposure, was found at 17 forest plots in Europe (Paoletti et al., 2019; Sicard et al., 2020). The NH is more covered by land and terrestrial ecosystems, and more inhabited by humans than the SH, and thus is more affected by anthropogenic activities. However, the SH is less monitored and thus O_3 burdens and effects may be underestimated. While there are hundreds of papers on O_3 effects on forest plants and forests in the NH (i.e., Agathokleous et al., 2015; Feng, Shang, Gao, et al., 2019; Izuta, 2017; Sicard et al., 2020) indicating various effects of O_3 in interaction with climate change (Figure 3), relevant research in the SH remains scarce.

The analysis of O₃ effects in Latin America is complex due to the enormous diversity of natural and agricultural ecosystems. Most monitoring studies on O₃ effects on forest plants conducted in the SH come from Brazil. Urban and industrial development has been more intense along the Atlantic Brazilian coast, especially in Southeastern region. Consequently, more severe O₃ effects on the Atlantic forest located in this subtropical region (mainly São Paulo and Rio de Janeiro States) are expected (Domingos et al., 2003; Moura et al., 2014, 2018). Ozone effects on native tree species from the Atlantic Forest have recently been determined in the field or experimentally, pointing to distinct tolerance levels and highlighting the need to expand knowledge on this topic (Cassimiro et al., 2016; Engela et al., 2021; Fernandes et al., 2019; Moura et al., 2018). In the SH, the Amazon spans over 629 million hectares of rainforest, accounting for 54% of the total rainforests left on Earth (Peng et al., 2020). Recent modeling approaches have shown O₃ concentrations have increased above the Amazon and Cerrado biomes in Brazil as a response to biomass burning and regional air pollution (Gerken et al., 2016; Pope et al., 2019). The lowest O3 exposures reported are in Australia, New Zealand, southern parts of South America, and some northern parts of Europe, Canada, and the United States (Mills et al., 2018; Sicard et al., 2017). However, unfortunately, a proper O₂ monitoring network does not currently exist. Despite the presence of ground-level O₃ monitoring networks in all the developed countries (Lefohn et al., 2018), there is still a lack of an integral network of ground-level O₃ monitoring across Asia, although 1500 monitoring stations have recently been installed in China (Feng, Shang, Gao, et al., 2019).

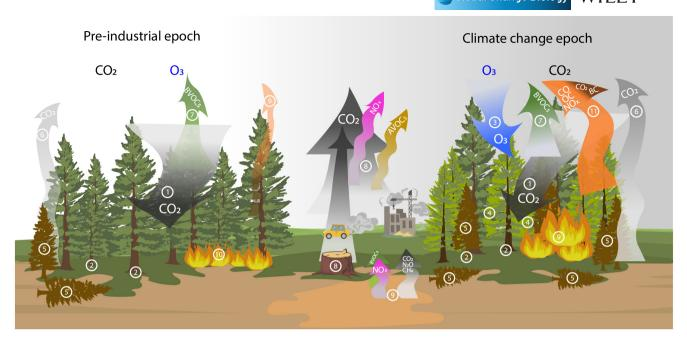


FIGURE 3 The Gordian Knot of the Forest-Ozone-Carbon interactions. In the pre-industrial epoch, carbon is stored via photosynthesis (1) and leads to long-term carbon sequestration into aboveground and belowground (roots and soil) wood biomass (2) (Agathokleous et al., 2016; Grantz et al., 2006). The higher CO₂ levels, alone, in the atmosphere are expected to "feed" forest growth (Koike et al., 2018) and have beneficial effects. The increased O₃ levels, alone, depress forest trees, contributing to "forest decline syndrome," that is, visible injury, photosynthesis, carbon sequestration, carbon storage changes (7), and biomass decay, which also releases CO₂ in the atmosphere (8) (Agathokleous et al., 2016; Sandermann et al., 1997; Sicard et al., 2021; Takahashi et al., 2020). In a positive feedback, the depressed forest vegetation emits more BVOCs (4), further increasing O₃ levels (Peñuelas & Staudt, 2010). Concurrent elevated concentrations of CO₂ end O₃ may outcome to a sustained increase in Net Primary Productivity (NPP), while the adverse long-term effect of increased O₃ on NPP may be lesser than projected (Talhelm et al., 2014). Elevated CO $_2$ levels negate or even overcompensate the negative O $_3$ effect on ecosystem functions and the cycles of carbon and nitrogen. Anthropogenic emissions of CO₂, NOx, and volatile organic compounds (VOCs) (3) as well as biogenic VOCs (BVOCs) emitted by forests (4) contribute to increased O₃ levels in the atmosphere (Yu & Blande, 2021). Soil microbial processes contribute to soil-emitted BVOCs and NOx (O₃ precursors; Gray et al., 2010) as well as CO₂, N₂O and CH₄ (Yao et al., 2009; Zhang et al., 2021) (5). Under advanced climate change, forest fires are expected to be more frequent and larger than in the pre-industrial epoch (Zhang et al., 2021). These fires release carbon monoxide (CO), organic carbon (OC), NOx (all of which contribute to O₃ formation), and black carbon (BC; which influences photosynthesis by increasing diffuse radiation) as well as CO₂ (which further intensifies global warming; Flannigan et al., 2009; Kumar et al., 2019; Pellegrini et al., 2021; Yue & Unger, 2018) (9).

Another challenge in monitoring O₃ impacts on forests is the choice of metrics. The AOT40 index (Accumulated Ozone over Threshold of 40 ppb ozone), describing the exposure of plants to high O₂ concentrations, is the default measure for policy directives of the European Union (Directive 2008/50/EC). However, AOT40 has been criticized because it is not a proxy of gas uptake through leaf stomata (stomatal flux), and flux-based indices have been applied (Anav et al., 2022; De Marco & Sicard, 2019; Paoletti et al., 2019; Sicard et al., 2020) and showed O_3 risks to vegetation would be different from AOT40 (Anav et al., 2016; De Marco et al., 2015). The new standard developed in Europe (Emberson et al., 2000) is the stomatal O3 flux, defined as POD (Phytotoxic Ozone Dose). This standard depends not only on O₃ concentration, but also environmental (e.g., light intensity, air temperature, relative humidity, soil moisture) and plant conditions (phenology, leaf morphological, and physiological traits). A major impact of O₃ is reduced aboveground and belowground carbon sequestration of forests (Agathokleous et al., 2016; Gao et al., 2017; Figure 2). Ozone effects on biogenic volatile organic compounds (BVOCs) are complex, as some compounds may decrease

(e.g., isoprene) while other compounds increase (e.g., monoterpenes; Feng, Yuan, et al., 2019). Different BVOC compounds have different capacity to generate O_3 , with isoprene having higher O_3 forming potential than monoterpenes $(9.1 \text{ g } 0_3 \text{ (g VOC)}^{-1} \text{ and } 3.8 \text{ g } 0_3 \text{ (g VOC)}^{-1}$ (g VOC)⁻¹, respectively; Benjamin & Winer, 1998). However, sesquiterpenes and some monoterpenes also contribute to the removal of O₃ at the canopy level and play an important role in the feedback between stress-induced VOC emissions and O₃ or aerosol formation (Calfapietra et al., 2013). The emission of isoprene, the most abundant BVOC, can also be decreased by drought and CO₂ and increased by warming (Feng, Shang, Li, et al., 2019), indicating complex O₃-climate interactions that remain elusive in real-world forests. Soil microbial processes contribute to emission of BVOCs and NO, that act as O₃ precursors (Gray et al., 2010). Overall, soils play an important role in forest VOC exchange, defining also carbon storage by forest ecosystems, and fluxes depend upon BVOC compounds and vegetation types (Mäki et al., 2019; Rinnan & Albers, 2020; for details and values of fluxes in different vegetation types and environmental media, see also Tani and Mochizuki (2021)). However, the

WILEY- 🚍 Global Change Biology

5 | TRACE ELEMENTS AND RADIOACTIVE CONTAMINATION OF FOREST ECOSYSTEMS

Heavy metal pollution was an important subject in widespread forest decline in the 1980s–1990s (Gawel et al., 1996), but more recently has become a major item in phytoremediation (Pulford & Watson, 2003) and environmental monitoring (Godzik, 2020). The term "heavy metals" is now discouraged, and these elements are now included more broadly as "trace elements" (Pourret & Bollinger, 2018). Trace elements are a major component of particulate pollution (Antoniadis et al., 2017; Grantz et al., 2003; Li et al., 2015; Schlutow et al., 2021; Tóth et al., 2016). At the global scale, trees are important for their role in retaining particulates (Yue et al., 2021). Nevertheless, in some regions, soil contamination by trace elements remains so high that it continues to kill trees and prevents natural recovery (Kozlov et al., 2009). Among trace elements, radionuclides display the most phytotoxic potential.

The use of nuclear energy or nuclear applications in health, agriculture, environmental management, or industry/military resulted in releases of radionuclides into the environment (Hong et al., 2012). The first large-scale radioactive contamination from anthropogenic sources occurred through global radioactive fallout from nuclear weapons' tests conducted in the atmosphere during 1945–1980 (Aoyama et al., 2006; United Nations, 2000). A variety of long- and short-lived radionuclides were released during nuclear incidents; in particular ¹³⁷Cs with a relatively long half-life (~30 years) compared to other radionuclides, such as ¹³⁴Cs and ¹³¹Cs. Other major releases of radionuclides occurred from the Chernobyl nuclear power plant accident in 1986 (International Atomic Energy Agency, 2006) and from the Fukushima Daiichi Nuclear Power plant accident in 2011 (Chino et al., 2011; Terada et al., 2020; Yoshida & Takahashi, 2012).

Radioactive contamination of forests has different types of impacts (Figure 4). First, direct radiation can affect trees and animals and occur at the level of DNA, cells, individuals, population to whole ecosystems, and ranges from reparable DNA damage to death of organisms (Committee on the Biological Effects of Ionizing Radiation, 1990). An example of direct impacts of high radiation doses to trees is the "Red forest" in the Chernobyl exclusion zone, where pine trees became reddish brown and died following the accident (Beresford et al., 2016). Another visible impact of radiation exposure in trees is the occurrence of morphological abnormalities (Watanabe et al., 2015; Yoschenko et al., 2011, 2016). Compared to the effects caused by high doses of radiation, those potentially caused by relatively lower radiation dose are confounded by many other factors and are still not clearly understood (Beresford et al., 2020; Ji et al., 2019; Strand et al., 2017). In exposed areas, forest ecosystems are released from pressure by human existence, resulting in creation of ecological niches and expansion of populations of some species (Deryabina et al., 2015; Lyons et al., 2020; Perino

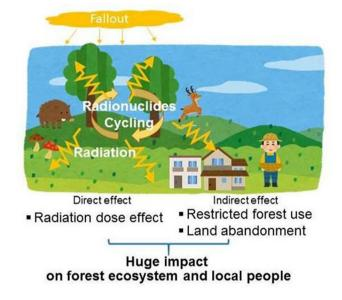


FIGURE 4 Diagram of direct and indirect effects of forest radioactive contamination. The deposited radionuclides remain in the forest and continue to circulate in the forest ecosystem, and radiation can have adverse effects on forest biota (direct effects). Restrictions on forest use and land abandonment to avoid exposure can also affect forest ecosystems, including changes in vegetation and wildlife populations. It has direct and indirect impacts on ecosystems and local residents.

et al., 2019). Through intensive monitoring, it was confirmed that the overall dynamics of ¹³⁷Cs within forest ecosystems were similar between Chernobyl and Fukushima: tree canopies captured the deposition of ¹³⁷Cs and ¹³⁷Cs migrated from the canopy to the soil surface via water and litter fall, and most of it stays in the top layers of soil (Itoh et al., 2015; Kato et al., 2019; Suchara et al., 2016). However, the migration velocity and distribution patterns of ¹³⁷Cs within forests and tree bodies differ substantially among forests and trees (Imamura et al., 2017; Ohashi et al., 2017). It is essential to continue experimental studies to identify the key processes influencing ¹³⁷Cs dynamics in forest systems, such as soil potassium concentrations and fixation processes within soils (Kobayashi et al., 2019; Manaka et al., 2019). Various models have been developed to characterize ¹³⁷Cs dynamics in forests; however, improvements are necessary to reproduce variations between forest types and species compositions (Hashimoto et al., 2020). Another aspect of radionuclide pollution is that deposited radionuclides, which are easy to detect and measure, provide an unintentional but useful opportunity to track biogeochemical cycles in forest ecosystems (Fukuyama et al., 2008).

6 | COMBINED EFFECTS OF MULTIPLE FACTORS ON FOREST ECOSYSTEMS

Our knowledge on combined effects of multiple factors on ecosystem health originated primarily from temperate and boreal forests of North America and Europe and is limited for tropical forests, especially of those in Africa (Matyssek et al., 2017). In other words, areas that have recently experienced the highest risk of forest degradation are studied to a lesser extent than the areas where risk is low. In addition, many communities whose food security and wealth generation critically depend on forests are located in geographic regions where our understanding of factors affecting forest ecosystem health is poor. This geographic bias is typical for ecological and environmental research (Archer et al., 2014), and its consequences are generally seen as severe, because results obtained with one study system may appear of little use in predicting the responses of another, geographically distinct, study system (Haukioja et al., 1994).

Air pollution levels may become more harmful for plants as the climate warms (Zvereva et al., 2008, 2010). More multi-factorial manipulative studies are needed because effects of two or more co-occurring factors on tree growth and forest productivity cannot be adequately predicted from single-factor experiments (Niinemets, 2010). The combined effects of two major abiotic aspects of global change, mostly changes in CO₂ and warming, on growth of forests are studied in detail (Baig et al., 2015; Curtis & Wang, 1998; Zvereva & Kozlov, 2006), and suggest air temperature may modify plant responses to elevated CO2. Across 42 experiments with woody plants, aboveground biomass increased significantly with both CO₂ (the so called "fertilization effect") and air temperature (by 21.4% and 18.1%, respectively), whereas these two factors acting simultaneously showed a much smaller effect (8.2%) because of compensating effects (Baig et al., 2015). Nitrogen fertilization enhances the biomass response to elevated CO₂ (Parrent & Vilgalys, 2007) despite not universally (Terrer et al., 2019). The type of mycorrhiza was also an important factor related to the effects of soil nutrient availability on elevated CO_2 -induced growth enhancement (Baig et al., 2015). However, two-factorial experiments involving both O3 exposure and elevated CO₂ are limited. Several studies under elevated CO₂ showed a reduction in the negative effects of O₃ because elevated CO₂ induced stomatal closure leading to lower O₃ uptake (Grams et al., 1999; Watanabe et al., 2017). In contrast, the addition of N alone exacerbated negative effects of O_3 on photosynthesis of trees (Feng, Shang, Li, et al., 2019), while exposure to drought stress did (Gao et al., 2017) or did not protect plants from O₂-induced effects (Alonso et al., 2003, 2014).

Forest health also can be compromised by insect herbivory, including both devastating outbreaks of forest pests and changes in background herbivory. Despite relatively low levels of plant damage (5%–7% of leaf biomass annually: Kozlov et al., 2015), background herbivory greatly reduces growth of woody plants (Shestakov et al., 2020; Zvereva et al., 2012). Although warming, drought, CO₂ increases, N deposition, and air pollution were repeatedly found to increase herbivory (Lincoln et al., 1993; Logan et al., 2003), these conclusions were likely affected by research and publication biases (Zvereva & Kozlov, 2010) and/or were derived from results of shortterm laboratory experiments, which tend to overestimate the effects relative to natural ecosystems (Bebber, 2021). Within forest ecosystems across the globe, no increase in insect herbivory was observed from 1952 to 2013 (Kozlov & Zvereva, 2015). Similarly, long-term monitoring did not reveal the effects of either pollutioninduced disturbance or 2.5°C climate warming on insect herbivory in subarctic birch forests (Kozlov et al., 2017). Thus, the evidence regarding combined effects of climate warming and air pollution on insect herbivory remains somehow contradictory.

Other factors whose effects on forest trees have been studied in multi-factorial studies include (but are not limited to) cattle/ deer grazing, harvest of non-timber forest products, drought, flooding, soil salinization, spring frost, heat waves, and increased ultraviolet radiation (e.g., Mac Nally et al., 2011; Pliūra et al., 2019; Sugai et al., 2019; Varghese et al., 2015). However, a low number of such studies precludes any generalization regarding effects of these factors, combined with CO_2 and air temperature increases or O_3 and insect herbivory on health of forest ecosystems. Modeling studies jointly assessing the effects of climate change and air pollution can greatly help for understanding and predicting future developments of forests (Akselsson et al., 2016; Dirnböck et al., 2017; Etzold et al., 2020; Fleck et al., 2017; Rizzetto et al., 2016).

7 | GENETIC INFORMATION RELATED TO PHENOTYPES AND PHYSIOLOGY OF FOREST TREES

Air pollution, climate change, increased pests and pathogens, landuse changes, and forest fragmentation can all reduce genetic diversity and make forests more fragile and sensitive to other threats (Gauthier et al., 2015). Current vegetation and forest growth models are largely parameterized on direct growth and gas exchange measurements or remote sensing, while information from biological and genetic regulation mechanisms are still scarce. For example, part of the carbon fixation products (i.e., photosynthates) that is not used for biomass production is released in soil as root exudates, some is stored, and some organic carbon is emitted as BVOCs affecting plant and community ecology and atmospheric chemistry (Blande, 2021; Collalti et al., 2020; Maja et al., 2015; Naidoo et al., 2019; Šimpraga et al., 2019). Carbon sink strength of trees is known to be impaired by limitations in water and nutrient availability, heath spells, air pollutants, and increased herbivory. However, plant defense processes against different abiotic and biotic factors are complex and involve multiple signaling pathways (He et al., 2018), potentially affecting how carbon is allocated to different organs (Merganičová et al., 2019). Most of the underlying resistance mechanisms are described or predicted from short-living herbaceous model systems, whereas investigations on mechanisms of defense and adaptation of forest trees are much more challenging due to long lifetime, high genetic diversity, and variation of growth environments and climates (Naidoo et al., 2019). There is an urgent need to intensify studies on the mechanisms underlying the resilience of forest ecosystems to current and long-term effects of air pollution and climate change, utilizing genetic, species, and ecosystem-level functional diversity as well as adaptive management, resistance breeding, and genetic engineering (Naidoo et al., 2019). Mechanistic understanding is

increasingly important also for efforts in afforestation and protection of primary forests. In principle, there are two main approaches for achieving resistance in forest trees: (i) selection of resistant phenotypes identified in field experiments (Sniezko & Koch, 2017) or polluted sites (Eränen et al., 2009; Kozlov, 2005); and (ii) structured breeding programs relying on multitude of omic techniques (Naidoo et al., 2019). The databases for genetic information of tree species have been rapidly increasing, and the most important model systems for forest trees are Populus, Eucalyptus, Quercus, Castanea, Pseudotsuga, Pinus, Picea, and Betula genuses (Falk et al., 2018; Salojärvi et al., 2017). Genetic engineering efforts by forest biotechnology companies have produced transgenic Eucalyptus and Populus trees with enhanced growth and disease-resistant properties (Naidoo et al., 2019). Silver birch (Betula pendula Roth) is an excellent model system for elucidating the adaptation and acclimation capacity of forest trees to rapidly changing climate due to its (i) wide latitudinal and longitudinal distribution; (ii) recent advances in population genomics and evolutionary history of birch species (Saloiäryi et al., 2017); and (iii) existence of well-characterized birch genotypes that have been intensively studied for C and N economy, photosynthetic efficiency, metabolism, chemistry, and phenology (Deepak et al., 2018; Tenkanen et al., 2020). The population genomic analyses of silver birch provide insights on natural selection mechanisms, with candidate genes relevant for adaptation of trees to changing environment, biotic stress, and growth regulation (Salojärvi et al., 2017). Studies with birch have also shown the C-sink strength of trees cannot be explained by physiological or genetic approaches alone, but there are many negative and positive interactions with pollutants, climate, pests, pathogens, microbiomes, and between plants that should be understood in more detail (Naidoo et al., 2019: Silfver et al., 2020; Wenig et al., 2019).

Plant phenotypes are strongly affected by the environment, and often genotype per environment interaction is the factor of greatest interest. Methodologies have been developed for non-destructive forest-level and individual tree-level phenotyping with remote sensing techniques, which are particularly useful for identifying superior genotypes under different stress conditions (Dungey et al., 2018; Kefauver et al., 2012; Ludovisi et al., 2017). Recent advances in metagenomics and the increasing knowledge of the importance of microbiomes in plant health offer new opportunities for forest health management (Imperato et al., 2019; Naidoo et al., 2019; Wenig et al., 2019). The regulatory networks of forest trees and the beneficial non-pathogenic microbes living around and on the surfaces of plant roots (rhizosphere), leaves (phyllosphere), or in the internal plant tissues (endosphere) can be particularly important for carbon and nutrient dynamics of trees and the development of tree immunity (Naidoo et al., 2019). Microbes are known to help plants in water and nutrition acquisition, defense against pathogenic microbes, tolerance to abiotic stress, adaptation, promotion of the establishment of mycorrhizal association, and plant growth regulation, forming a holobiont system with host trees (Imperato et al., 2019; Naidoo et al., 2019; Wenig et al., 2019). Fungal and bacterial communities in forest soils have been shown to respond to changes in

climate with a shift in their community composition as well as in their diversity (Dubey et al., 2019; Jansson & Hofmockel, 2020; Milović et al., 2021; Simard, 2010). For example, under elevated CO₂, we can observe alteration in relative abundances of bacteria and increased bacterial to fungal ratio (Dubey et al., 2019), as well as an increase in ectomycorrhizal colonization rate but a decrease in ectomycorrhizal diversity (Wang et al., 2015). Warming and elevated O₃ reduced ecto- and arbuscular mycorrhizal colonization and shifted arbuscular mycorrhizal community composition in favor of the genus Paraglomus, which has high nutrient-absorbing hyphal surface (Qiu et al., 2021; Wang et al., 2015). At the same time, exposure to higher levels of O₂ is associated with lower soil microbial biomass and with changes in the overall structure and composition of poplar rhizosphere soil microbial communities (Li et al., 2021). The decreased growth of roots and decrease in ectomycorrhizal colonization rate and a shift in species abundance might be an early indicator of the damaging impacts of O₂ in some tree species, occurring prior to visible responses of aboveground tree parts (Katanić et al., 2014).

8 | MODELING FOREST ECOSYSTEMS FOR RISK ASSESSMENT

Scientific methods in forestry, including empirical models of tree growth, were primarily used for optimization of timber harvest throughout the 20th century (Porté & Bartelink, 2002). A more integrative modeling approach, acknowledging natural disturbances (e.g., wind, fires, pests, diseases) as inherent elements of forest ecosystem dynamics, was developed when computational advancements allowed for the integration of greater complexity (Blanco et al., 2020; Perera et al., 2015), although some biotic factors of forest disturbance such as herbivory are still rarely modeled (De Jager et al., 2017). Since the forest dieback and acidification debate in Europe in the 1980s, large efforts were put into improving understanding and prediction of anthropogenic disturbances on biogeochemical dynamics of forests. Starting from models mainly targeting the fate and effects of acid rain in forest ecosystems (Nilsson, 1988; Sverdrup & De Vries, 1994), simulation tools have broadened to include other pressures, such as N deposition (De Vries et al., 2010), O₂ (Hoshika et al., 2015), and climate change and forest management (Collalti et al., 2018). Modeling has been demonstrated to be a valuable tool for studying forest responses to present and future disturbances, allowing ecologists and foresters to deal with the study of complex interactions and to evaluate future management strategies (e.g., Collalti et al., 2018; Fleck et al., 2017) or policy options (e.g., Belyazid et al., 2010; Dirnböck et al., 2018).

Existing relationships between forest structure and composition and environmental variables were initially used to build empirical models that describe past ecosystem behavior and extrapolate to future conditions (Gustafson, 2013). Subsequent modeling efforts simulated the causal biogeochemical mechanisms that underlie the responses of ecosystems to these environments (Kimmins et al., 2008). These so-called process-based models (PBMs) study the ecological processes and are considered one of the most reliable approaches for modeling forest ecosystem dynamics under global change (Evans, 2012; Maréchaux et al., 2020). However, forecasting forest growth is still a priority in many studies, either for planning forestry activities under air quality and climate change scenarios or as part of carbon storage calculations (Blanco et al., 2020).

The general trend toward biodiversity conservation in international policies (e.g., EU Biodiversity Strategy for 2030; European Commission, 2020), its importance in preserving ecosystem services, and the use of biodiversity metrics as indicators in risk assessment (Coordination Centre for Effects, 2017) and policy evaluation (Hein et al., 2018) make the simulation of species composition changes a decisive function for any model. When dynamic PBMs are used for forecasting biodiversity shifts, they are usually combined with vegetation response models based on species niche suitability and competition (Belyazid et al., 2019; Dirnböck et al., 2018). PBMs have been used at stand (e.g., Collalti et al., 2016), landscape (Shifley et al., 2017), regional (Belyazid et al., 2019; De Marco et al., 2020; Santini et al., 2014), and global scales (e.g., Krause et al., 2017). However, their implementation is restricted at larger scales since PBMs need large, detailed input datasets, which are often not available at national or continental scales. At these scales, a currently suitable approach is using new models, mostly empirical, based on currently available large datasets, such as species distribution models (SDMs; Maréchaux et al., 2020; Noce et al., 2017). In the same way that PBMs rose with the increasing computational power during the last decades of the 20th century, SDMs have improved during the present decade, in parallel to the increase in web available, reliable spatialreferenced data, including environmental and meteorological data, forest inventories, habitat distribution, aerial images, and remote sensing (Pecchi et al., 2019; Urban, 2015). SDMs are usually statistical models that are currently used to support sustainable planning of forests at national and international scales (Zang et al., 2012), with correlative SDMs using maximum entropy algorithms being most frequently used (Noce et al., 2017; Pecchi et al., 2019). Using forest decision support systems, climate change scenarios and the balance of delivered ecosystem services can be suggested as a methodological framework for validating forest management alternatives aiming for more adaptiveness in sustainable forestry (Marano et al., 2019; Mozgeris et al., 2019). Moreover, some of the vegetation models associated with PBMs to assess or forecast biodiversity are SDMs that may be applied from site to regional scales (e.g., Wamelink et al., 2020). There are some recent examples of SDMs implemented to assess forest biodiversity response to atmospheric pollution and climate change, such as Hellegers et al. (2020) and Wamelink et al. (2020). However, these models still lack essential information to feed their predictions, since new field observations and experiments with novel set-ups (e.g., Hansen & Turner, 2019) are needed to address the potential successional and disturbance dynamics under the forthcoming climate conditions (McDermott, 2020). Therefore, there are several

possible approaches for different problems that scientists and managers must deal with (Blanco et al., 2020; Fabrika et al., 2019; Maréchaux et al., 2020). The modeling process might be as complex as needed by risk assessment objectives (Figure 5), providing models and data are available and suitable. In general terms, empirical models are good at predicting biomass and forest structure in the shorter term, and consequently producing good management recommendations for the present conditions, but are not reliable in novel situations (i.e., future air pollution and climate change). PBMs are good at studying effects and underlying processes of change, particularly in the context of global change. However, they still have low feasibility at broad scales, and the calibration and validation processes are highly time-consuming (particularly for the less-modeled species or regions). SDMs are appropriate for early risk assessment on biodiversity conservation at the broadest scales, but still too empirical, which diminishes their reliability in the long term (Urban et al., 2016). Mixing process-based with empirical approaches (hybrid models), integrating, and connecting different models (meta- and mega-models; Blanco, 2013) are excellent strategies to answer specific questions.

9 | NEW DIRECTIONS: INTEGRATING EXPERTS' OPINIONS

9.1 | Air pollution monitoring network

While conventional field-based monitoring plots will continue to dominate the mainstay of air pollution and climate change research in forests, they are costly and often logistically difficult to conduct over large areas. Therefore, remote sensing techniques will be more and more appropriate for large-scale monitoring programs, even though a more in-depth approach still needs to be developed. Finer temporal intervals are required for in-depth understanding of some responses (e.g., stomatal O₃ fluxes require a continuous-monitoring approach). Highly instrumented field sites are now cheaper and technically affordable. Integrating data from transcontinental long-term ecological research infrastructures in tree-based models would lead to a better understanding of how ecosystems work (Fischer et al., 2011). Long-term data series can be integrated in existing big databases such as the Global Atmosphere Watch (GAW) Program and the international Tropospheric O₃ Assessment Report (TOAR; Schultz et al., 2017; WMO, GAW, 2003). These raw databases can lead to the development of new products for temporal and spatial analysis (data analysis, maps of data distributions, and data summaries) that are freely accessible to the scientific community and other stakeholders. Such databases can be used as tools for mechanistic and diagnostic understanding and upscaling.

The need for a global forest monitoring is irrefutable, and "supersites" promote the integration of research communities in a transcontinental collaboration network by upgrading existing ground-based observation networks (e.g., FLUXNET, ICP, NEON)

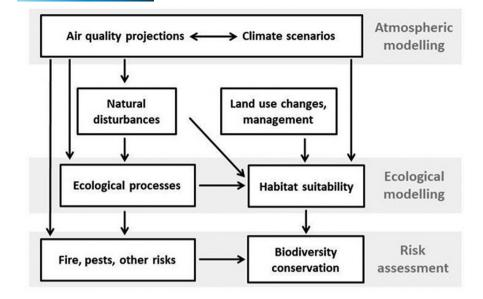


FIGURE 5 Simplified flux of information diagram in modeling approach for risk assessment of air pollution and climate change. The modeling and risk assessment process might be as complex as the modelers need and the availability and suitability of models and data allow. There are three main blocks (grey bands): atmospheric and ecological models (top two) are the tools to reach the objective of risk assessment (bottom). Models are used both in the internal processing and description of the information contained in the boxes, and in the transmission of information between them (model inputs and outputs). For example, habitat suitability can be modeled using vegetation response models (such as VEG; Belyazid et al., 2019 or PROPS; Dirnböck et al., 2018), that are particularly designed to process output from process-based models as input information, but it can be also modelled by species distribution models that are particularly designed for large-scaled input datasets (e.g., Noce et al., 2017). Information generally needed in any environmental study (such as soil and terrain variables) has been obviated in this diagram.

covering all biogeographic areas (e.g., tropics, subtropics) and ecosystem types (e.g., woody savannas).

9.2 | Elements deposition in forests

The effects of S and N deposition on forest health have been reducing gradually in many regions but problems have not been solved. Legacy S pools remain, which could be affected by changing climate. Reduction of S deposition is associated with reduction of base cation deposition, which may alter nutrient status and increase the risk of further soil acidification. The total inorganic N deposition has been declining due to the implementation of air pollution control policies, but the relative importance of NH₃ emissions and deposition is now higher (Butler et al., 2016; Du, 2016), showing a relative increase of 0.38% per year over the period 1985-1999 (Du, 2016). Since ecosystem responses to declining N deposition may show hysteresis (Gilliam et al., 2019) and key mechanisms of the N-induced changes in forest ecosystems are not fully understood (Lilleskov et al., 2019), long-term monitoring of N-, S-, and P-cycles and base cations deposition should be studied together to better understand biogeochemical processes and plant biodiversity under climate change. Moreover, interactions between nutrient deposition and rising O3 concentrations should be considered in future studies (Shi et al., 2017). Long-term monitoring should be continued even after significant air pollution

reductions to capture and understand the potential long-term effects of pollution and ecosystem recovery.

9.3 | Ground-level ozone

Surface O_3 concentrations are generally higher in rural areas than in urban areas (Sicard, 2021). However, as O_3 levels are rising in cities (Sicard, 2021), special attention should be paid to urban and periurban forests, which offer services to local communities (Bruckman et al., 2016) and can help meet air quality standards in cities (Sicard et al., 2018). Because forest tree species play important (speciesdependent) dual roles as sinks and sources of O_3 precursors (Geng et al., 2011; Saitanis, Agathokleous, et al., 2020), the O_3 forming potential (OFP) of the best regionally adapted forest tree species should be investigated and taken into account by decision-makers to select species with lower OFP for urban planning (Sicard et al., 2018).

The observed high O_3 burdens, their high spatial heterogeneity, and the differential susceptibility of forest tree species to O_3 , as well as their dual role as O_3 sinks and precursor sources (Agathokleous et al., 2020; Li et al., 2018), suggest an urgent need for the establishment of a globally denser O_3 monitoring network in natural forest ecosystems in particular in the SH. A new approach to the global O_3 monitoring network and alternative methods for monitoring O_3 are feasible thanks to innovative technologies (Saitanis, Sicard, et al., 2020), which will help to understand combined effects of O_3 with other emerging environmental factors. There is also an urgent need to generate fluxbased standards and critical levels for forest protection taking into account the sensitivity of dominant forest tree species. Because of its limitations, the AOT40 index should not be adopted as default for risk assessment (Agathokleous et al., 2019; Anav et al., 2022; Sicard, Augustaitis, et al., 2016). Finally, the development of countermeasures for controlling anthropogenic O_3 precursor emissions is also urgently needed.

Further research is still needed to develop O_3 -effect indicators related to other ecosystem services provided by forests such as biodiversity, soil protection, and water conservation. Nonlinear models should be used for establishing cause-effect relationships under experimental conditions (e.g., Agathokleous et al., 2019; De Marco et al., 2013).

9.4 | Multiple stressors on forest ecosystems

For a better knowledge on combined effects of multiple factors on ecosystem health, the selection of tree species for future studies should account for their phylogenetic relatedness with already studied species. Ecological and environmental studies addressing the responses of tropical forests to combined effects of climate change and air pollution should be intensified, in particular in areas at higher risk of deforestation in the SH. This research domain is strongly biased toward temperate and boreal forests of the NH. The evolutionary changes in response to rising global CO₂ levels and air temperature elevation are known to occur in some plants, but the contribution of evolutionary processes to the forest responses to steady CO₂ and air temperature rises remains unexplored. Experimental studies, addressing combined effects of different abiotic factors on forests, should be intensified in the SH and should carefully select tree species to assure a better representation of taxonomic and functional diversity of the approximate 73,000 tree species now found on the Earth (Cazzolla Gatti et al., 2022).

9.5 | Radioactive contamination of forest ecosystems

Despite many papers reporting radioactivity effects on forest ecosystems (Strand et al., 2017; Tamaoki, 2016), there is still no consensus on the mechanism through which radiation impacts forest ecosystems or the dose rates at which impacts begin to occur (Beresford et al., 2020; Strand et al., 2017). More robust and synthesis studies are essential to inform (i) key processes regulating the dynamics of radionuclides within forests; (ii) models for tracking radionuclides and prediction; (iii) holistic assessment of impacts caused by radioactive contamination and its countermeasure development; and (iv) use of ¹³⁷Cs as a tracer. Furthermore, cost efficient forest countermeasures must be developed and decisions must include locals, scientists, stakeholders, and governments. More effort should focus on phenomics, combining high-throughput capture of tree phenotypes, genotype information, data science, and engineering (Falk et al., 2018; Naidoo et al., 2019). Future work should include metadata integration and improved visualization for comparative genomics. Characterizing the root traits and phenotypes with association to genomics and shoot phenotyping is necessary for whole-plant resistance breeding (Chuberre et al., 2018; Tracy et al., 2020; Wiley et al., 2020). Rhizosphere phenotyping opens new opportunities for experimental approaches, including stress treatments, repeatability and combined use of imaging techniques and machine learning to extract new traits from images, within a systems approach (Tracy et al., 2020). The belowground net primary production accounts for 40%-70% of total terrestrial productivity (Gherardi et al., 2020); therefore, more studies are needed to explore responses of tree roots to climate and pollution and guantify root losses to belowground herbivores.

Global Change Biology -WILEY

9.7 | Modeling and risk assessment

Model diversity constitutes a multi-purpose toolkit that can help society to face the future challenges. Improving and enhancing scientific communication in forest modeling is required as part of this enterprise. The development of models integrating air pollution and climate change data from long-term monitoring programs are needed to improve forest research assessing interactions between air pollution and climate change from the individual level to the stand level. Future challenges include understanding of (i) the impacts of air pollution on soil chemistry, (ii) the effects of climate change and air pollution on plant phenology and reproductive fitness, (iii) the capacity of forests to sequester carbon under changing, and extremes, climatic conditions and co-exposure to elevated levels of pollution, and (iv) the effects of plant competitiveness (monocultures vs. mixed cultures, single trees vs. community responses) on plant responses to stressors.

ACKNOWLEDGMENTS

This work was outlined in the framework of the Research Group 8.04.00 "Air Pollution and Climate Change" under the International Union of Forest Research Organizations (IUFRO). IUFRO is the largest international network of forest scientists, promoting global cooperation in forest-related research and enhancing the understanding of the ecological, economic, and social aspects of forests and trees. M.V.K. was supported by the Academy of Finland (projects 276671, 311929, and 316182). M.W. was supported by JST SICORP (JPMJSC16HB). A.D.M., P.S., Y.H., and E.P. were supported by the LIFE projects MODERN (LIFE20 GIE/IT/000091), MOTTLES (LIFE15 ENV/IT/000183), and AIRFRESH (LIFE19 ENV/FR/00086). Contributions of JCB were partially supported through funding from the US Department of Energy under award number DE-EM0005228 to the University of Georgia Research Foundation. Open Access Funding provided by ENEA Agenzia Nazionale per Le Nuove Tecnologie l'Energia e lo Sviluppo Economico Sostenibile within the CRUI-CARE Agreement.

CONFLICT OF INTEREST

The authors declare no conflict of interest.

DATA AVAILABILITY STATEMENT

Data sharing is not applicable to this article as no new data were created or analyzed in this study.

ORCID

Alessandra De Marco b https://orcid.org/0000-0001-7200-2257 Alessio Collalti b https://orcid.org/0000-0002-4980-8487 Enzai Du b https://orcid.org/0000-0002-5519-0150 Mikhail V. Kozlov b https://orcid.org/0000-0002-9500-4244 Elena Paoletti b https://orcid.org/0000-0001-5324-7769

REFERENCES

- Aber, J. D., Nadelhoffer, K. J., Steudler, P., & Melillo, J. M. (1989). Nitrogen saturation in Northern forest ecosystems. *BioScience*, 39(6), 378-386.
- Agathokleous, E., Belz, R. G., Calatayud, V., De Marco, A., Hoshika, Y., Kitao, M., Saitanis, C. J., Sicard, P., Paoletti, E., & Calabrese, E. J. (2019). Predicting the effect of ozone on vegetation via the linear non-threshold (LNT), threshold and hormetic dose-response models. *Science of the Total Environment*, 649, 61–74.
- Agathokleous, E., Feng, Z., Oksanen, E., Sicard, P., Wang, Q., Saitanis,
 C. J., Araminiene, V., Blande, J. D., Hayes, F., Calatayud, V.,
 Domingos, M., Veresoglou, S. D., Peñuelas, J., Wardle, D. A., De
 Marco, A., Li, Z., Harmens, H., Yuan, X., Vitale, M., & Paoletti, E.
 (2020). Ozone affects plant, insect, and soil microbial communities: A threat to terrestrial ecosystems and biodiversity. *Science Advances*, *6*, eabc1176.
- Agathokleous, E., Saitanis, C. J., Satoh, F., & Koike, T. (2015). Wild plant species as subjects in O₃ research. *Eurasian Journal of Forest Research*, 18, 1–36.
- Agathokleous, E., Saitanis, C. J., Wang, X., Watanabe, M., & Koike, T. (2016). A review study on past 40 years of research on effects of tropospheric O₃ on belowground structure, functioning, and processes of trees: A linkage with potential ecological implications. *Water, Air, & Soil Pollution, 227*, 33.
- Akselsson, C., Olsson, J., Belyazid, S., & Capell, R. (2016). Can increased weathering rates due to future warming compensate for base cation losses following whole-tree harvesting in spruce forests? *Biogeochemistry*, 128, 89–105.
- Alonso, R., Elvira, S., González-Fernández, I., Calvete, H., García-Gómez, H., & Bermejo, V. (2014). Drought stress does not protect *Quercus ilex* L. from ozone effects: Results from a comparative study of two subspecies differing in ozone sensitivity. *Plant Biology*, 16, 375–384.
- Alonso, R., Elvira, S., Inclán, R., Bermejo, V., Castillo, F. J., & Gimeno, B.
 S. (2003). Responses of Aleppo pine to ozone. In D. F. Karnosky,
 K. E. Percy, A. H. Chappelka, & C. J. Simpson (Eds.), Air pollution,
 global change and forests in the new millenium (pp. 211–230). Elsevier
 Science Ltd.
- Anav, A., De Marco, A., Collalti, A., Emberson, L., Feng, Z., Lombardozzi, D., Sicard, P., Verbeke, T., Viovy, N., Vitale, M., & Paoletti, E. (2022). Legislative and functional aspects of different metrics used for ozone risk assessment to forests. *Environmental Pollution*, 295, 118690.

- Anav, A., De Marco, A., Proietti, C., Alessandri, A., Dell'Aquila, A., Cionni, I., Friedlingstein, P., Khvorostyanov, D., Menut, L., Paoletti, E., Sicard, P., Sitch, S., & Vitale, M. (2016). Comparing concentrationbased (AOT40) and stomatal uptake (PODY) metrics for ozone risk assessment to European forests. *Global Change Biology*, 22, 1608–1627.
- Antoniadis, V., Levizou, E., Shaheen, S. M., Ok, Y. S., Sebastian, A., Baum, C., Prasad, M. N. V., Wenzel, W. W., & Rinklebe, J. (2017). Trace elements in the soil-plant interface: Phytoavailability, translocation, and phytoremediation–A review. *Earth-Science Reviews*, 171, 621–645.
- Aoyama, M., Hirose, K., & Igarashi, Y. (2006). Re-construction and updating our understanding on the global weapons tests ¹³⁷Cs fallout. *Journal of Environmental Monitoring*, 8, 431.
- Archer, C. R., Pirk, C. W. W., Carvalheiro, L. G., & Nicolson, S. W. (2014). Economic and ecological implications of geographic bias in pollinator ecology in the light of pollinator declines. *Oikos*, 123, 401–407.
- Augustaitis, A., Augustaitienė, I., Kliučius, A., Pivoras, G., Šopauskienė, D., & Girgždienė, R. (2010). The seasonal variability of air pollution effects on pine conditions under changing climates. *European Journal of Forest Researc*, 129, 431–441.
- Augustaitis, A., & Bytnerowicz, A. (2008). Contribution of ambient ozone to Scots pine defoliation and reduced growth in the Central European forests: A Lithuanian case stud. *Environmental Pollution*, 155, 436-445.
- Badea, O., Silaghi, D., Taut, I., Neagu, S., & Leca, S. (2013). Forest monitoring-assessment, analysis and warning system for forest ecosystem status. *Notulae Botanicae Horti Agrobotanici Cluj-Napoca*, 41, 613–625.
- Baig, S., Medlyn, B. E., Mercado, L., & Zaehle, S. (2015). Does the growth response of woody plants to elevated CO₂ increase with temperature? A model-oriented meta-analysis. *Global Change Biology*, 21, 4303–4319.
- Bebber, D. P. (2021). The gap between atmospheric nitrogen deposition experiments and reality. *Science of the Total Environment*, 801, 149774.
- Belyazid, S., Phelan, J., Nihlgård, B., Sverdrup, H., Driscoll, C., Fernandez, I., Aherne, J., Teeling-Adams, L. M., Bailey, S., Arsenault, M., Cleavitt, N., Engstrom, B., Dennis, R., Sperduto, D., Werier, D., & Clark, C. (2019). Assessing the effects of climate change and air pollution on soil properties and plant diversity in northeastern U.S. hardwood forests: Model setup and evaluation. *Water, Air, & Soil Pollution, 230, 1–33.*
- Belyazid, S., Sverdrup, H., Kurz, D., & Braun, S. (2010). Exploring ground vegetation change for different deposition scenarios and methods for estimating critical loads for biodiversity using the for SAFE-VEG model in Switzerland and Sweden. Water, Air, & Soil Pollution, 216, 289–317.
- Benjamin, M. T., & Winer, A. M. (1998). Estimating the ozone e forming potential of urban trees and shrubs. Atmospheric Environment, 32, 53-68.
- Beresford, N. A., Fesenko, S., Konoplev, A., Skuterud, L., Smith, J. T., & Voigt, G. (2016). Thirty years after the Chernobyl accident: What lessons have we learnt? *Journal of Environmental Radioactivity*, 157, 77–89.
- Beresford, N. A., Scott, E. M., & Copplestone, D. (2020). Field effects studies in the Chernobyl Exclusion Zone: Lessons to be learnt. *Journal of Environmental Radioactivity*, 211, 105893.
- Berger, T. W., Türtscher, S., Berger, P., & Lindebner, L. (2016). A slight recovery of soils from acid rain over the last three decades is not reflected in the macro nutrition of beech (*Fagus sylvatica*) at 97 forest stands of the Vienna woods. *Environmental Pollution*, 216, 624–635.
- Blanco, J. A. (2013). Modelos ecológicos: Descripción, explicación y predicción. Ecosistemas, 22(3), 1–5.

- Blanco, J. A., Ameztegui, A., & Rodríguez, F. (2020). Modelling forest ecosystems: A crossroad between scales, techniques and applications. *Ecological Modelling*, 425, 109030.
- Blande, J. D. (2021). Effects of air pollution on plant-insect interactions mediated by olfactory and visual cues. *Current Opinion in Environmental Science & Health*, 19, 100228.
- Boccuzzi, G., Nakazato, R. K., Pereira, M. A. G., Rinaldi, M. C. S., Lopes, M. I. M. S., & Domingos, M. (2021). Anthropogenic deposition increases nitrogen-phosphorus imbalances in tree vegetation, litter and soil of Atlantic Forest remnants. *Plant and Soil*, 461, 341–354.
- Bonan, G. B. (2008). Forests and climate change: Forcings, feedbacks, and the climate benefits of forests. *Science*, 320, 1444–1449.
- Bruckman, V. J., Terada, T., Fukuda, K., Yamamoto, H., & Hochbichler, E. (2016). Overmature periurban Quercus–Carpinus coppice forests in Austria and Japan: A comparison of carbon stocks, stand characteristics and conversion to high forest. European Journal of Forest Research, 135, 857–869.
- Butler, T., Vermeylen, F., Lehmann, C. M., Likens, G. E., & Puchalski, M. (2016). Increasing ammonia concentration trends in large regions of the USA derived from the NADP/AMoN network. *Atmospheric Environment*, 146, 132–140.
- Bytnerowicz, A., Hsu, Y. M., Percy, K., Legge, A., Fenn, M. E., Schilling, S., Frączek, W., & Alexander, D. (2016). Ground-level air pollution changes during a boreal wildland mega-fire. *Science of the Total Environment*, 572, 755–769.
- Calfapietra, C., Fares, S., Manes, F., Morani, A., Sgrigna, G., & Loreto, F. (2013). Role of biogenic volatile organic compounds (BVOC) emitted by urban trees on ozone concentration in cities: A review. *Environmental Pollution*, 183, 71–80.
- Cassimiro, J. C., Moura, B. B., Alonso, R., Meirelles, S. T., & Moraes, R. M. (2016). Ozone stomatal flux and O₃ concentration-based metrics for Astronium graveolens Jacq., a Brazilian native forest tree species. *Environmental Pollution*, 213, 1007–1015.
- Cazzolla Gatti, R., Reich, P. B., Gamarra, J. G. P., Crowther, T., Hui, C., Morera, A., Bastin, F., de Miguel, S., Nabuurs, G.-J., Svenning, J.-C., Serra-Diaz, J. M., Merow, C., Enquist, B., Kamenetsky, M., Lee, J., Zhu, J., Fang, J., Jacobs, D. F., Pijanowski, B., ... Liang, J. (2022). The number of tree species on Earth. *Proceedings of the National Academy of Sciences of the United States of America*, e2115329119. https://doi.org/10.1073/pnas.2115329119
- Chino, M., Nakayama, H., Nagai, H., Terada, H., Katata, G., & Yamazawa, H. (2011). Preliminary estimation of release amounts of ¹³¹I and ¹³⁷Cs accidentally discharged from the Fukushima Daiichi Nuclear Power Plant into the atmosphere. *Journal of Nuclear Science and Technology*, 48(7), 1129–1134.
- Chiwa, M. (2020). Ten-year determination of atmospheric phosphorus deposition at three forested sites in Japan. *Atmospheric Environment*, 223, 117247.
- Chuberre, C., Plancot, B., Driouich, A., Moore, J. P., Bardor, M., Gügi, B., & Vicré, M. (2018). Plant immunity is compartmentalized and specialized in roots. *Frontiers in Plant Science*, *9*, 1692.
- Clark, C. M., Bai, Y., Bowman, W. D., Cowles, J. M., Fenn, M. E., Gilliam, F. S., Phoenix, G. K., Siddique, I., Stevens, C. J., Sverdrup, H. U., & Throop, H. L. (2013). Nitrogen Deposition and Terrestrial Biodiversity. In S. A. Levin (Ed.), *Encyclopedia of biodiversity* (2nd ed., pp. 519–536). Elsevier Inc.
- Collalti, A., Ibrom, A., Stockmarr, A., Cescatti, A., Alkama, R., Fernández-Martínez, M., Ciais, P., Sitch, S., Friedlingstein, P., Goll, D. S., Nabel, J. E. M. S., Pongratz, J., Arneth, A., Haverd, V., & Prentice, I. C. (2020). Forest production efficiency increases with growth temperature. *Nature Communications*, 11, 5322.
- Collalti, A., Marconi, S., Ibrom, A., Trotta, C., Anav, A., D'Andrea, E., Matteucci, G., Montagnani, L., Gielen, B., Mammarella, I., Grünwald, T., Knohl, A., Berninger, F., Zhao, Y., Valentini, R., & Santini, M. (2016). Validation of 3D-CMCC Forest Ecosystem

Model (v.5.1) against eddy covariance data for 10 European forest sites. *Geoscientific Model Development*, *9*, 479–504.

Global Change Biology -WILF

- Collalti, A., Trotta, C., Keenan, T., Ibrom, A., Bond-Lamberty, B., Grote, R., Vicca, S., Reyer, C. P. O., Migliavacca, M., Veroustraete, F., Anav, A., Campioli, M., Scoccimarro, E., Grieco, E., Cescatti, A., & Matteucci, G. (2018). Thinning can reduce losses in carbon use efficiency and carbon stocks in managed forests under warmer climate. *Journal of Advances in Modelling Earth Systems*, 10(10), 2427–2452.
- Committee on the Biological Effects of Ionizing Radiation. (1990). *Health effects of exposure to low levels of ionizing radiation: BEIR V.* National Research Council, National Academy Press.
- Cooper, O. R., Parrish, D. D., Ziemke, J., Balashov, N. V., Cupeiro, M., Galbally, I. E., Gilge, S., Horowitz, L., Jensen, N. R., Lamarque, J.-F., Naik, V., Oltmans, S. J., Schwab, J., Shindell, D. T., Thompson, A. M., Thouret, V., Wang, Y., & Zbinden, R. M. (2014). Global distribution and trends of tropospheric ozone: An observation-based review. *Elementa: Science of the Anthropocene*, 2, 000029.
- Coordination Centre for Effects. (2017). European critical loads: Database, biodiversity and ecosystems at risk. CCE final report 2017 (J.-P. Hettelingh, M. Posch, & J. Slootweg, Eds.). Rijksinstituut voor Volksgezondheid en Milieu.
- Cunha-Zeri, G., & Ometto, J. (2021). Nitrogen emissions in Latin America: A conceptual framework of drivers, impacts, and policy responses. *Environmental Development*, 38, 100605.
- Curran, P. J., Dungan, J. L., & Gholz, H. L. (1992). Seasonal LAI in slash pine estimated with Landsat TM. *Remote Sensing of Environment*, *39*(1), 3–13.
- Curtis, P. S., & Wang, X. Z. (1998). A meta-analysis of elevated CO₂ effects on woody plant mass, form, and physiology. *Oecologia*, 113, 299–313.
- Dale, V. H., Joyce, L. A., McNulty, S., & Neilson, R. P. (2000). The interplay between climate change, forests, and disturbances. *Science of the Total Environment*, *262*, 201–204.
- De Jager, N. R., Drohan, P. J., Miranda, B. M., Sturtevant, B. R., Stout, S. L., Royo, A. A., Gustafson, E. J., & Romanski, M. C. (2017). Simulating ungulate herbivory across forest landscapes: A browsing extension for LANDIS-II. *Ecological Modelling*, 350, 11–29.
- De Marco, A., Anav, A., Sicard, P., Feng, Z., & Paoletti, E. (2020). High spatial resolution ozone risk assessment for Asian forests. *Environmental Research Letters*, 15, 104095.
- De Marco, A., Screpanti, A., Attorre, F., Proietti, C., & Vitale, M. (2013). Assessing ozone and nitrogen impact on net primary productivity with a generalised non-linear model. *Environmental Pollution*, 172, 250–263.
- De Marco, A., & Sicard, P. (2019). Why do we still need to derive ozone critical levels for vegetation protection? Opinion paper–IJESNR 21–October 2019.
- De Marco, A., Sicard, P., Vitale, M., Carriero, G., Renou, C., & Paoletti, E. (2015). Metrics of ozone risk assessment for Southern European forests: Canopy moisture content as a potential plant response indicator. Atmospheric Environment, 120, 182–190.
- de Vries, W. (2021). Impacts of nitrogen emissions on ecosystems and health: A mini review. *Current Opinion in Environmental Science* & *Health*, 19, 100249.
- De Vries, W., Wamelink, G. W. W., van Dobben, H., Kros, J., Reinds, G. J., Mol-Dijkstra, J. P., Smart, S. M., Evans, C. D., Rowe, E. C., Belyazid, S., Sverdrup, H. U., van Hinsberg, A., Posch, M., Hettelingh, J.-P., Spranger, T., & Bobbink, R. (2010). Use of dynamic soil-vegetation models to assess impacts of nitrogen deposition on plant species composition: An overview. *Ecological Applications*, 20, 60–79.
- Deepak, M., Lihavainen, J., Keski-Saari, S., Kontunen-Soppela, S., Tenkanen, A., Oksanen, E., & Keinänen, M. (2018). Genotypic variation and provenance-related clinal patterns in leaf surface secondary compounds of silver birch. *Canadian Journal of Forest Research*, 48, 494–505.

ILEY- 🚍 Global Change Biology

- Deryabina, T. G., Kuchmel, S. V., Nagorskaya, L. L., Hinton, T. G., Beasley, J. C., Lerebours, A., & Smith, J. T. (2015). Long term census data reveal abundant wildlife populations at chernobyl. *Current Biology*, 25, R824–R826.
- Dirnböck, T., Foldal, C., Djukic, I., Kobler, J., Haas, E., Kiese, R., & Kitzler, B. (2017). Historic nitrogen deposition determines future climate change effects on nitrogen retention in temperate forests. *Climatic Change*, 144, 221–235.
- Dirnböck, T., Pröll, G., Austnes, K., Beloica, J., Beudert, B., Canullo, R., De Marco, A., Fornasier, M. F., Futter, M., Goergen, K., Grandin, U., Holmberg, M., Lindroos, A.-J., Mirtl, M., Neirynck, J., Pecka, T., Nieminen, T. M., Nordbakken, J.-F., Posch, M., ... Forsius, M. (2018). Currently legislated decreases in nitrogen deposition will yield only limited plant species recovery in European forests. *Environmental Research Letters*, 13, 125010.
- Dobson, M. C., Ulaby, T., Le Toan, T., Beaudoin, A., & Kasischke, E. S. (1992). Dependence of radar backscatter on coniferous forest biomass. *IEEE Transactions on Geoscience and Remote Sensing*, 30, 412-415.
- Domingos, M., Klumpp, A., & Klumpp, G. (2003). Disturbances to the Atlantic rain forest in southeast Brazil. In E. Emberson, M. Ashmore, & F. Murray (Eds.), Air pollution impacts on vegetation in developing countries (Vol. 1a, pp. 287–308). Imperial College Press.
- Du, E. (2016). Rise and fall of nitrogen deposition in the United States. Proceedings of the National Academy of Sciences of the United States of America, 113, E3594–E3595.
- Du, E., & de Vries, W. (2018). Nitrogen-induced new net primary production and carbon se-questration in global forests. *Environmental Pollution*, 242, 1476–1487.
- Du, E., De Vries, W., Han, W., Liu, X., Yan, Z., & Jiang, Y. (2016). Imbalanced phosphorus and nitrogen deposition in China's forests. *Atmospheric Chemistry and Physics*, 16, 8571–8579.
- Du, E., De Vries, W., McNulty, S., & Fenn, M. E. (2018). Bulk deposition of base cationic nutrients in China's forests: Annual rates and spatial characteristics. Atmospheric Environment, 184, 121–128.
- Du, E., Dong, D., Zeng, X., Sun, Z., Jiang, X., & de Vries, W. (2017). Direct effect of acid rain on leaf chlorophyll content of terrestrial plants in China. Science of the Total Environment, 605, 764–769.
- Du, E., Terrer, C., Pellegrini, A. F. A., Ahlström, A., van Lissa, C. J., Zhao, X., Xia, N., Wu, X., & Jackson, R. B. (2020). Global patterns of terrestrial nitrogen and phosphorus limitation. *Nature Geoscience*, 13, 221–226.
- Duan, L., Ma, X., Larssen, T., Mulder, J., & Hao, J. (2011). Response of surface water acidification in Upper Yangtze River to SO₂ emissions abatement in China. *Environmental Science & Technology*, 45, 3275–3281.
- Duan, L., Yu, Q., Zhang, Q., Wang, Z., Pan, Y., Larssen, T., Tang, J., & Mulder, J. (2016). Acid deposition in Asia: Emissions, deposition, and ecosystem effects. Atmospheric Environment, 146, 55–69.
- Dubey, A., Malla, M. A., Khan, F., Chowdhary, K., Yadav, S., Kumar, A., Sharma, S., Khare, P. K., & Khan, M. L. (2019). Soil microbiome: A key player for conservation of soil health under changing climate. *Biodiversity and Conservation*, 28(8–9), 2405–2429.
- Dungey, H. S., Dash, J. P., Pont, D., Clinton, P. W., Watt, M. S., & Telfer, E. J. (2018). Phenotyping whole forests will help to track genetic performance. *Trends in Plant Science*, 23(10), 854–864.
- Emberson, L., Ashmore, M. R., Cambridge, H. M., Simpson, D., & Tuovinen, J. P. (2000). Modelling stomatal ozone flux across Europe. *Environmental Pollution*, 109, 403–413.
- Engardt, M., Simpson, D., Schwikowski, M., & Granat, L. (2017). Deposition of sulphur and nitrogen in Europe 1900–2050. Model calculations and comparison to historical observations. *Tellus B: Chemical and Physical Meteorology*, 69(1), S. 1328945.
- Engela, M. R. G. S., Furlan, C. M., Esposito, M. P., Fernandes, F. F., Carrari, E., Domingos, M., Paoletti, E., & Hoshika, Y. (2021). Metabolic and physiological alterations indicate that the tropical broadleaf

tree Eugenia uniflora L. is sensitive to ozone. Science of the Total Environment, 769, 145080.

- Eränen, J. K., Nielsen, J., Zverev, V. E., & Kozlov, M. V. (2009). Mountain birch under multiple stressors—Heavy metal resistant populations co-resistant to biotic stress but maladapted to abiotic stress. *Journal of Evolutionary Biology*, *22*, 840–851.
- Etzold, S., Ferretti, M., Reinds, G. J., Solberg, S., Gessler, A., Waldner, P., Schaub, M., Simpson, D., Benham, S., Hansen, K., & Ingerslev, M. (2020). Nitrogen deposition is the most important environmental driver of growth of pure, even-aged and managed European forests. Forest Ecology and Management, 458, 117762.
- European Commission. (2020). Communication from the Commission to the European parliament, the council, the European economic and social committee and the committee of the regions. EU biodiversity strategy for 2030–Bringing nature back into our lives. COM (2020) 380 final. Brussels, Belgium.
- Evans, M. R. (2012). Modelling ecological systems in a changing world. Philosophical Transactions of the Royal Society B: Biological Sciences, 367, 181–190.
- Fabrika, M., Valent, P., & Merganičová, K. (2019). Forest modelling and visualisation–State of the art and perspectives. *Central European Forestry Journal*, 65, 147–165.
- Falk, T., Herndon, N., Grau, E., Buehler, S., Richter, P., Zaman, S., Baker, E. M., Ramnath, R., Ficklin, S., Staton, M., & Feltus, F. A. (2018). Growing and cultivating the forest genomics database, TreeGenes. *Database*, 2018, bay084.
- Fang, Y., Koba, K., Makabe, A., Takahashi, C., Zhu, W., Hayashi, T., Hokari, A., Urakawa, R., Bai, E., Houlton, B. Z., & Xi, D. (2015). Microbial denitrification dominates nitrate losses from forest ecosystems. *Proceedings of the National Academy of Sciences of the United States of America*, 112, 1470–1474.
- Feng, Z., Shang, B., Gao, F., & Calatayud, V. (2019). Current ambient and elevated ozone effects on poplar: A global meta-analysis and response relationships. *Science of the Total Environment*, 654, 832–840.
- Feng, Z., Shang, B., Li, Z., Calatayud, V., & Agathokleous, E. (2019). Ozone will remain a threat for plants independently of nitrogen load. *Functional Ecology*, 33, 1854–1870.
- Feng, Z., Yuan, X., Fares, S., Loreto, F., Li, P., Hoshika, Y., & Paoletti, E. (2019). Isoprene is more affected by climate drivers than monoterpenes: A meta-analytic review on plant isoprenoid emissions. *Plant*, *Cell & Environment*, 42, 1939–1949.
- Fernandes, F. F., Esposito, M. P., Engela, M. R. G. S., Cardoso-Gustavson, P., Furlan, C. M., Hoshika, Y., Carrari, E., Magni, G., Domingos, M., & Paoletti, E. (2019). The passion fruit liana (*Passiflora edulis Sims*, Passifloraceae) is tolerant to ozone. *Science of the Total Environment*, 656, 1091–1101.
- Fischer, R., Aas, W., de Vries, W., Clarke, N., Cudlin, P., Leaver, D., Lundin, L., Matteucci, G., Matyssek, R., Mikkelsen, T. N., Mirtl, M., Öztürk, Y., Papale, D., Potocic, N., Simpson, D., Tuovinen, J. P., Vesala, T., Wieser, G., & Paoletti, E. (2011). Towards a transnational system of supersites for forest monitoring and research in Europe–An overview on present state and future recommendations. *iForest-Biogeosciences and Forestry*, 4(4), 167.
- Flannigan, M., Stocks, B., Turetsky, M., & Wotton, M. (2009). Impacts of climate change on fire activity and fire management in the circumboreal forest. *Global Change Biology*, 15(3), 49–560.
- Fleck, S., Ahrends, B., Sutmöller, J., Albert, M., Evers, J., & Meesenburg, H. (2017). Is biomass accumulation in forests an option to prevent climate change induced increases in nitrate concentrations in the north German lowland? *Forests*, 8, 219.
- Forsius, M., Kujala, H., Minunno, F., Holmberg, M., Leikola, N., Mikkonen, N., Autio, I., Paunu, V.-V., Tanhuanpää, T., Hurskainen, P., Mäyrä, J., Kivinen, S., Keski-Saari, S., Kosenius, A.-K., Kuusela, S., Virkkala, R., Viinikka, A., Vihervaara, P., Akujärvi, A., ... Heikkinen, R. K. (2021). Developing a spatiallyexplicit modelling and evaluation framework

Global Change Biology -WILF

for integrated carbon sequestrationand biodiversity conservation: Application in southern Finland. *Science of the Total Environment*, 775, 145847.

- Frank, D., Reichstein, M., Bahn, M., Thonicke, K., Frank, D., Mahecha, M. D., Smith, P., Van der Velde, M., Vicca, S., Babst, F., & Beer, C. (2015). Effects of climate extremes on the terrestrial carbon cycle: Concepts, processes and potential future impacts. *Global Change Biology*, 21(8), 2861–2880.
- Fukuyama, T., Onda, Y., Takenaka, C., & Walling, D. E. (2008). Investigating erosion rates within a Japanese cypress plantation using Cs-137 and Pb-210 ex measurements. *Journal of Geophysical Research*, 113, F02007.
- Gao, F., Catalayud, V., Paoletti, E., Hoshika, Y., & Feng, Z. (2017). Water stress mitigates the negative effects of ozone on photosynthesis and biomass in poplar plants. *Environmental Pollution*, 230, 268–279.
- Gao, Y., Ma, M., Yang, T., Chen, W., & Yang, T. (2018). Global atmospheric sulfur deposition and associated impaction on nitrogen cycling in ecosystems. *Journal of Cleaner Production*, 195, 1–9.
- Garmo, O. A., Skjelkvale, B. L., De Wit, H. A., Colombo, L., Curtis, C., Fölster, J., Hoffmann, A., Hruška, J., Jeffries DS, H. T., Keller, W. B., Krám, P., Majer, V., Monteith, D. T., Paterson, A. M., Rogora, M., Rzychon, D., Steingruber, S., Stoddard, J. L., Vuorenmaa, J., & Worsztynowicz, A. (2014). Trends in surface water chemistry in acidified areas in Europe and North America from 1990 to 2008. *Water Air and Soil Pollution, 225*, 1880.
- Gaudio, N., Belyazid, S., Gendre, X., Mansat, A., Nicolas, M., Rizzetto, S., Sverdrup, H., & Probst, A. (2015). Combined effect of atmospheric nitrogen deposition and climate change on temperate forest soil biogeochemistry: A modeling approach. *Ecological Modelling*, 306, 24–34.
- Gauthier, S., Bernier, P., Kuuluvainen, T., Shvidenko, A. Z., & Schepaschenko, D. G. (2015). Boreal forest health and global change. *Science*, 349(6250), 819–822.
- Gawel, J. E., Ahner, B. A., Friedland, A. J., & Morel, F. M. M. (1996). Role for heavy metals in forest decline indicated by phytochelatin measurements. *Nature*, 381(6577), 64–65.
- Geng, F., Tie, X., Guenther, A., Li, G., Cao, J., & Harley, P. (2011). Effect of isoprene emissions from major forests on ozone formation in the city of Shanghai, China. *Atmospheric Chemistry and Physics*, 11, 10449–10459.
- Gerken, T., Wei, D., Chase, R. J., Fuentes, J. D., Schumacher, C., Machado,
 L. A. T., Andreoli, R. V., Chamecki, M., Souza, R. A. F., Freire, L. S.,
 Jardine, A. B., Manzi, A. O., Santos, R. M. N., Randow, C., Costa, P.
 S., Stoy, P. C., & Tóta, J. (2016). Trowbridge AM downward transport
 of ozone rich air and implications for atmospheric chemistry in the
 Amazon rainforest. Atmospheric Environment, 124, 64–76.
- Gherardi, L. A., & Sala, O. E. (2020). Global patterns and climatic controls of belowground net carbon fixation. Proceedings of the National Academy of Sciences of the United States of America, 117, 202006715.
- Gilliam, F. S., Burns, D. A., Driscoll, C. T., Frey, S. D., Lovett, G. M., & Watmough, S. A. (2019). Decreased atmospheric nitrogen deposition in eastern North America: Predicted responses of forest ecosystems. *Environmental Pollution*, 244, 560–574.
- Giordani, P., Calatayud, V., Stofer, S., Seidling, W., Granke, O., & Fischer, R. (2014). Detecting the nitrogen critical loads on European forests by means of epiphytic lichens. A signal-to-noise evaluation. *Forest Ecology and Management*, 311, 29–40.
- Godzik, B. (2020). Use of bioindication methods in national, regional and local monitoring in Poland-changes in the air pollution level over several decades. *Atmosphere*, 11, 143.
- Grams, T. E. E., Anegg, S., Häberle, K.-H., Langebartels, C., & Matyssek, R. (1999). Interactions of chronic exposure to elevated CO₂ and O₃ levels in the photosynthetic light and dark reactions of European beech (*Fagus sylvatica*). New Phytologist, 144, 95–107.
- Grantz, D. A., Garner, J. H. B., & Johnson, D. W. (2003). Ecological effects of particulate matter. *Environment International*, 29, 213–239.

- Grantz, D. A., Gunn, S., & Vu, H.-B. (2006). O3 impacts on plant development: A meta-analysis of root/shoot allocation and growth. *Plant*, *Cell Environ.*, 29, 1193–1209.
- Gray, C. M., Monson, R. K., & Fierer, N. (2010). Emissions of volatile organic compounds during the decomposition of plant litter. *Journal* of *Geophysical Research*, 115, G03015.
- Gustafson, E. J. (2013). When relationships estimated in the past cannot be used to predict the future: Using mechanistic models to predict landscape ecological dynamics in a changing world. *Landscape Ecology*, 28, 1429–1437.
- Hansen, K., Personne, E., Skjøth, C. A., Loubet, B., Ibrom, A., Jensen, R., Sørensen, L. L., & Bøgh, E. (2017). Investigating sources of measured forest-atmosphere ammonia fluxes using two-layer bi-directional modelling. Agricultural and Forest Meteorology, 237, 80–94.
- Hansen, W. D., & Turner, M. G. (2019). Origins of abrupt change? Postfire subalpine conifer regeneration declines nonlinearly with warming and drying. *Ecological Monographs*, 89, e01340.
- Hao, Z., Hao, F., Singh, V. P., & Zhang, X. (2018). Changes in the severity of compound drought and hot extremes over global land areas. *Environmental Research Letters*, 13, 124022.
- Harrell, P. A., Bourgeau-Chavez, L. L., Kasischke, E. S., French, N. H. F., & Christensen, N. L. (1995). Sensitivity of ERS-1 and JERS-1 radar data to biomass and stand structure in Alaskan boreal forest. *Remote Sensing of Environment*, 54, 247–260.
- Hartmann, H., Schuldt, B., Sanders, T. G., Macinnis-Ng, C., Boehmer, H. J., Allen, C. D., Bolte, A., Crowther, T. W., Hansen, M. C., Medlyn, B. E., & Ruehr, N. K. (2018). Monitoring global tree mortality patterns and trends. Report from the VW symposium Crossing scales and disciplines to identify global trends of tree mortality as indicators of forest health. New Phytologist, 217, 984–987.
- Hashimoto, S., Imamura, N., Kaneko, S., Komatsu, M., Matsuura, T., Nishina, K., & Ohashi, S. (2020). New predictions of ¹³⁷Cs dynamics in forests after the Fukushima nuclear accident. *Scientific Reports*, 10, 29.
- Haukioja, E., Hanhimäki, S., & Walter, G. H. (1994). Can we learn about herbivory on eucalypts from research on birches, or how general are general plant-herbivore theories. *Australian Journal of Ecology*, 19, 1–9.
- He, M., He, C.-Q., & Ding, N.-Z. (2018). Abiotic stresses: General defenses of land plants and chances for engineering multistress tolerance. Frontiers in Plant Science, 9, 1771.
- Hein, L., White, L., Miles, A., & Roberts, P. (2018). Analysing the impacts of air quality policies on ecosystem services; a case study for Telemark, Norway. *Journal of Environmental Management*, 206, 650–663.
- Hellegers, M., Ozinga, W. A., Hinsberg, A., van Huijbregts, M. A. J., Hennekens, S. M., Schaminée, J. H. J., Dengler, J., & Schipper, A. M. (2020). Evaluating the ecological realism of plant species distribution models with ecological indicator values. *Ecography*, 43, 161-170.
- Hong, G. H., Hamilton, T. F., Baskaran, M., & Kenna, T. C. (2012). Applications of anthropogenic radionuclides as tracers to investigate marine environmental processes. In M. Baskaran (Ed.), Handbook of environmental isotope geochemistry. advances in isotope geochemistry (pp. 367–394). Springer.
- Hoshika, Y., Katata, G., Deushi, M., Watanabe, M., Koike, T., & Paoletti, E. (2015). Ozone-induced stomatal sluggishness changes carbon and water balance of temperate deciduous forests. *Scientific Reports*, 5, 1–8.
- Huang, C. Y., Anderegg, W. R., & Asner, G. P. (2019). Remote sensing of forest die-off in the Anthropocene: From plant ecophysiology to canopy structure. *Remote Sensing of Environment*, 231, 111233.
- Huang, T., Zhu, X., Zhong, Q., Yun, X., Meng, W., Li, B., Ma, J., Zeng, E. Y., & Tao, S. (2017). Spatial and temporal trends in global emissions of nitrogen oxides from 1960 to 2014. *Environmental Science & Technology*, 51, 7992–8000.

ILEY- 📑 Global Change Biology

- Imamura, N., Komatsu, M., Ohashi, S., Hashimoto, S., Kajimoto, T., Kaneko, S., & Takano, T. (2017). Temporal changes in the radiocesium distribution in forests over the five years after the Fukushima Daiichi Nuclear Power Plant accident. *Scientific Reports*, 7, 8179.
- Imperato, V., Kowalkowski, L., Portillo-Estrada, M., Gawronski, S. W., Vangronsveld, J., & Thijs, S. (2019). Characterisation of the *Carpinus betulus* L. phyllomicrobiome in urban and forest areas. *Frontiers in Microbiology*, 10(1110). https://doi.org/10.3389/fmicb.2019.01110
- Inness, A., Ribas, R., & Engelen, R. (2019). The use of Sentinel-5P air quality data by CAMS. ECMWF Newsletter No. 159, 25–30.
- International Atomic Energy Agency. (2006). Environmental consequences of the chernobyl accident and their remediation: Twenty years of experience, radiological assessment reports series no. 8. IAEA.
- Itoh, Y., Imaya, A., & Kobayashi, M. (2015). Initial radiocesium deposition on forest ecosystems surrounding the Tokyo metropolitan area due to the Fukushima Daiichi Nuclear Power Plant accident. *Hydrological Research Letters*, 9, 1–7.
- IUCN. (2021). Forests and climate change. IUCN issues brief. https:// www.iucn.org/sites/dev/files/forests_and_climate_change_ issues_brief_2021.pdf

Izuta, T. (2017). Air pollution impacts on plants in East Asia. Springer.

- Jakovljević, T., Lovreškov, L., Jelić, G., Anav, A., Popa, I., Fornasiere, M. F., Proietti, C., Limić, I., Butorac, L., Vitale, M., & De Marco, A. (2021). Impact of ground-level ozone on Mediterranean forest ecosystems health. Science of the Total Environment, 783, 147063.
- Jansson, J. K., & Hofmockel, K. S. (2020). Soil microbiomes and climate change. Nature Reviews Microbiology, 18(1), 35–46.
- Ji, K., Wang, Y., Du, L., Xu, C., Liu, Y., He, N., Wang, J., & Liu, Q. (2019). Research progress on the biological effects of low-dose radiation in China. *Dose-Response*, 17(1), 1559325819833488.
- Johnson, J., Pannatier, E. G., Carnicelli, S., Cecchini, G., Clarke, N., Cools, N., Hansen, K., Meesenburg, H., Nieminen, T. M., Pihl-Karlsson, G., Titeux, H., Vanguelova, E., Verstraeten, A., Vesterdal, L., Waldner, P., & Jonard, M. (2018). The response of soil solution chemistry in European forests to decreasing acid deposition. *Global Change Biology*, 24, 3603–3619.
- Kang, Y., Liu, M., Song, Y., Huang, X., Yao, H., Cai, X., Zhang, H., Kang, L., Liu, X., Yan, X., He, H., Zhang, Q., Shao, M., & Zhu, T. (2016). Highresolution ammonia emissions inventories in China from 1980 to 2012. Atmospheric Chemistry and Physics, 16, 2043–2058.
- Karan, M., Liddell, M., Prober, S. M., Arndt, S., Beringer, J., Boer, M., Cleverly, J., Eamus, D., Grace, P., Van Gorsel, E., Hero, J.-M., Hutley, L., Macfarlane, C., Metcalfe, D., Meyer, W., Pendall, E., Sebastian, A., & Wardlaw, T. (2016). The Australian SuperSite network: A continental, long-term terrestrial ecosystem observatory. *Science of the Total Environment*, *568*, 1263–1274.
- Katanić, M., Paoletti, E., Orlović, S., Grebenc, T., & Kraigher, H. (2014). Mycorrhizal status of an ozone-sensitive poplar clone treated with the antiozonant ethylene diurea. *European Journal of Forest Research*, 133(4), 735–743.
- Kato, H., Onda, Y., Saidin, Z. H., Sakashita, W., Hisadome, K., & Loffredo, N. (2019). Six-year monitoring study of radiocesium transfer in forest environments following the Fukushima nuclear power plant accident. Journal of Environmental Radioactivity, 210, 105817.
- Kefauver, S., Penuelas, J., & Ustin, S. (2012). Applications of hyperspectral remote sensing and GIS for assessing forest health and air pollution. International Geoscience and Remote Sensing Symposium (IGARSS), 3379–3382.
- Kimmins, J. P., Blanco, J. A., Seely, B., Welham, C., & Scoullar, K. (2008). Complexity in modeling forest ecosystems; how much is enough? Forest Ecology and Management, 256, 1646–1658.
- Kobayashi, R., Kobayashi, N. I., Tanoi, K., Masumori, M., & Tange, T. (2019). Potassium supply reduces cesium uptake in Konara oak not by an alteration of uptake mechanism, but by the uptake competition

between the ions. *Journal of Environmental Radioactivity*, 208–209, 106032.

- Koike, T., Kitao, M., Hikosaka, K., Agathokleous, E., Watanabe, Y., Watanabe, M., Eguchi, N., & Funada, R. (2018). Photosynthetic and photosynthesis-related responses of Japanese native trees to CO₂: Results from phytotrons, open-top chambers, natural CO₂ springs, and free-air CO₂ enrichment. Springer.
- Kozlov, M. V. (2005). Pollution resistance of mountain birch, Betula pubescens subsp. czerepanovii, near the copper-nickel smelter: Natural selection or phenotypic acclimation? Chemosphere, 59, 189–197.
- Kozlov, M. V., Lanta, V., Zverev, V., & Zvereva, E. L. (2015). Background losses of woody plant foliage to insects show variable relationships with plant functional traits across the globe. *Journal of Ecology*, 103, 1519–1528.
- Kozlov, M. V., Zverev, V., & Zvereva, E. L. (2017). Combined effects of environmental disturbance and climate warming on insect herbivory in mountain birch in subarctic forests: Results of 26-year monitoring. The Science of the Total Environment, 601-602, 802–811.
- Kozlov, M. V., & Zvereva, E. L. (2015). Changes in the background losses of woody plant foliage to insects during the past 60 years: Are the predictions fulfilled? *Biology Letters*, 11, 20150480.
- Kozlov, M. V., Zvereva, E. L., & Zverev, V. E. (2009). Impacts of point polluters on terrestrial biota: Comparative analysis of 18 contaminated areas. Springer.
- Krause, A., Pugh, T. A. M., Bayer, A. D., Doelman, J. C., Humpenöder, F., Anthoni, P., Olin, S., Bodirsky, B. L., Popp, A., Stehfest, E., & Arneth, A. (2017). Global consequences of afforestation and bioenergy cultivation on ecosystem service indicators. *Biogeosciences*, 14, 4829–4850.
- Krüger, I., Sanders, T. G. M., Potočić, N., Ukonmaanaho, L., & Rautio, P. (2020). Increased evidence of nutrient imbalances in forest trees across Europe (ICP forests brief no. 4). Programme co-ordinating Centre of ICP Forests, Thünen Institute of Forest Ecosystems.
- Kumar, A., Bali, K., Singh, S., Naja, M., & Mishra, A. K. (2019). Estimates of reactive trace gases (NMVOCs, CO and NOx) and their ozone forming potentials during forest fire over Southern Himalayan region. *Atmospheric Research*, 227, 41–51.
- Kurokawa, J., & Ohara, T. (2020). Long-term historical trends in air pollutant emissions in Asia: Regional Emission inventory in ASia (REAS) version 3. Atmospheric Chemistry and Physics, 20, 12761–12793.
- Lausch, A., Borg, E., Bumberger, J., Dietrich, P., Heurich, M., Huth, A., Jung, A., Klenke, R., Knapp, S., Mollenhauer, H., & Paasche, H. (2018). Understanding forest health with remote sensing, part III: Requirements for a scalable multi-source forest health monitoring network based on data science approaches. *Remote Sensing*, 10(7), 1120.
- Le Toan, T., Beaudoin, A., & Guyon, D. (1992). Relating forest biomass to SAR data. *IEEE Transactions on Geoscience and Remote Sensing*, 30, 403-411.
- Lechner, A. M., Foody, G. M., & Boyd, D. S. (2020). Applications in remote sensing to forest ecology and management. *One Earth*, *2*, 405–412.
- Lefohn, A. S., Malley, C. S., Smith, L., Wells, B., Hazucha, M., Simon, H., Naik, V., Mills, G., Schultz, M. G., Paoletti, E., & De Marco, A. (2018). Tropospheric ozone assessment report: Global ozone metrics for climate change, human health, and crop/ecosystem research. *Elementa: Science of the Anthropocene*, *6*, 28.
- Li, C., McLinden, C., Fioletov, V., Krotkov, N., Carn, S., Joiner, J., Streets, D., He, H., Ren, X., Li, Z., & Dickerson, R. R. (2017). India is overtaking china as the world's largest emitter of anthropogenic sulfur dioxide. *Scientific Reports*, 7, 14304.
- Li, P., De Marco, A., Feng, Z., Anav, A., Zhou, D., & Paoletti, E. (2018). Nationwide ground-level ozone measurements in China suggest serious risks to forests. *Environmental Pollution*, 237, 803–813.
- Li, P., Lin, C., Cheng, H., Duan, X., & Lei, K. (2015). Contamination and health risks of soil heavy metals around a lead/zinc smelter in

southwestern China. Ecotoxicology and Environmental Safety, 113, 391–399.

- Li, P., Yin, R., Zhou, H., Yuan, X., & Feng, Z. (2021). Soil pH drives poplar rhizosphere soil microbial community responses to ozone pollution and nitrogen addition. *European Journal of Soil Science*, 73, 1–14.
- Lilleskov, E. A., Kuyper, T. W., Bidartondo, M. I., & Hobbie, E. A. (2019). Atmospheric nitrogen deposition impacts on the structure and function of forest mycorrhizal communities: A review. *Environmental Pollution*, 246, 148–162.
- Lincoln, D. E., Fajer, E. D., & Johnson, R. H. (1993). Plant-insect herbivore interactions in elevated CO₂ environments. *Trends Ecol Evol*, 8, 64–68.
- Liu, L. L., & Greaver, T. L. (2009). A review of nitrogen enrichment effects on three biogenic GHGs: The CO_2 sink may be largely offset by stimulated N₂O and CH4 emission. *Ecology Letters*, 12, 1103–1117.
- Liu, W., Sun, F., Lim, W. H., Zhang, J., Wang, H., Shiogama, H., & Zhang, Y. (2018). Global drought and severe drought-affected populations in 1.5 and 2°C warmer worlds. *Earth System Dynamics*, *9*, 267–283.
- Logan, J. A., Regniere, J., & Powell, J. A. (2003). Assessing the impacts of global warming on forest pest dynamics. *Frontiers in Ecology and the Environment*, 1, 130–137.
- Lu, Z., Zhang, Q., & Streets, D. G. (2011). Sulfur dioxide and primary carbonaceous aerosol emission in China and India, 1996-2010. Atmospheric Chemistry and Physics, 11, 9839-9864.
- Ludovisi, R., Tauro, F., Salvati, R., Khoury, S., Mugnozza, G. S., & Harfouche, A. (2017). UAV-based thermal imaging for highthroughput field phenotyping of black poplar response to drought front. *Plant Science*, *8*, 1681.
- Lundin, L., & Forsius, M. (2004). International cooperative programme on integrated monitoring of air pollution effects on ecosystems (ICP integrated monitoring). In J. Sliggers & W. Kakebeeke (Eds.), *Clearing the air: 25 years of the convention on long-range transboundary air pollution* (p. 70). United Nations Economic Commission for Europe.
- Lyons, P. C., Okuda, K., Hamilton, M., Hinton, T. G., & Beasley, J. C. (2020). Rewilding of Fukushima's human evacuation zone. Frontiers in Ecology and the Environment, 18, 127–134.
- Maas, R., & P. Grennfelt (Eds.). (2016). *Towards cleaner air. Scientific as*sessment report 2016. EMEP Steering Body and Working Group on effects of the convention on long-range transboundary air pollution, Oslo, xx+50 pp.
- Maass, M., Balvanera, P., Bourgeron, P., Equihua, M., Baudry, J., Dick, J., Forsius, M., Halada, L., Krauze, K., Nakaoka, M., Orenstein, D. E., Parr, T. W., Redman, C. L., Rozzi, R., Santos-Reis, M., Swemmer, A. M., & Vădineanu, A. (2016). Changes in biodiversity and trade-offs among ecosystem services, stakeholders, and components of wellbeing: the contribution of the International LongTerm Ecological Research network (ILTER) to Programme on Ecosystem Change and Society (PECS). Ecology and Society, 21(3), 31.
- Mac Nally, R., Cunningham, S. C., Baker, P. J., Horner, G. J., & Thomson, J. R. (2011). Dynamics of Murray-Darling floodplain forests under multiple stressors: The past, present, and future of an Australian icon. Water Resources Research, 47, W00G05.
- Maja, M., Kasurinen, A., Holopainen, T., Kontunen-Soppela, S., Oksanen, E., & Holopainen, J. K. (2015). Volatile organic compounds emitted from silver birch of different provenances across a latitudinal gradient in Finland. *Tree Physiology*, 35, 975–986.
- Mäki, M., Aaltonen, H., Heinonsalo, J., Hellén, H., Pumpanen, J., & Bäck, J. (2019). Boreal forest soil is a significant and diverse source of volatile organic compounds. *Plant Soil*, 441, 89–110.
- Manaka, T., Imamura, N., Kaneko, S., Miura, S., Furusawa, H., & Kanasashi, T. (2019). Six-year trends in exchangeable radiocesium in Fukushima forest soils. *Journal of Environmental Radioactivity*, 203, 84–92.
- Manninen, T., Stenberg, P., Rautiainen, M., Smolander, H., & Voipio, P. (2003). Estimation of boreal forest LAI using C-band SAR. In Environmental Science, Mathematics IGARSS 2003, 2003 IEEE

International Geoscience and Remote Sensing Symposium, Proceedings (IEEE Cat. No. 03CH37477), pp. 1631–1633.

- Marano, G., Langella, G., Basile, A., Cona, F., De Michele, C., Manna, P., Teobaldelli, M., Saracino, A., & Terribile, F. A. (2019). Geospatial decision support system tool for supporting integrated forest knowledge at the landscape scale. *Forests*, *10*(8), 690.
- Maréchaux, I., Langerwisch, F., Huth, A., Bugmann, H., Morin, X., Reyer, C. P., Seidl, R., Collalti, A., Dantas de Paula, M., Fischer, R., & Gutsch, M. (2020). Tackling unresolved questions in forest ecology: The past and future role of simulation models. *Ecology and Evolution*, 2021(11), 3746–3770.
- Matyssek, R., Kozovits, A. R., Wieser, G., King, J., & Rennenberg, H. (2017). Woody-plant ecosystems under climate change and air pollution–Response consistencies across zonobiomes? *Tree Physiology*, 37, 706–732.
- Matyssek, R., Wieser, G., Calfapietra, C., De Vries, W., Dizengremel, P., Ernst, D., Jolivet, Y., Mikkelsen, T. N., Mohren, G. M. J., Le Thiec, D., Tuovinen, J. P., Weatherall, A., & Paoletti, E. (2012). Forests under climate change and air pollution: Gaps in understanding and future directions for research. *Environmental Pollution*, 160(1), 57–65.
- McDermott, A. (2020). News feature: Foreseeing fires. Proceedings of the National Academy of Sciences of the United States of America, 117, 21834–21838.
- Merganičová, K., Merganič, J., Lehtonen, A., Vacchiano, G., Zorana, M., Sever, O., Augustynczik, A. L. D., Grote, R., Kyselova, I., Mäkelä, A., Yousefpour, R., Krejza, J., Collalti, A., & Reyer, C. P. O. (2019). Forest carbon allocation modelling under climate change. *Tree Physiology*, 39, 1937–1960.
- Mesas-Carrascosa, F.-J., de Castro, A. I., Torres-Sánchez, J., Triviño-Tarradas, P., Jiménez-Brenes, F. M., García-Ferrer, A., & López-Granados, F. (2020). Classification of 3D point clouds using color vegetation indices for precision viticulture and digitizing applications. *Remote Sensing*, 12(2), 317.
- Michel A., Prescher A.-K., Seidling W., & Ferretti M. (2018). ICP forests brief #1. https://icp-forests.org/pdf/ICPForestsBriefNo1.pdf
- Mikkelsen, T. N., Clarke, N., Danielewska, A., & Fischer, R. (2013). Towards supersites in forest ecosystem monitoring and research. Developments in Environmental Science, 13, 475–496.
- Mills, G., Pleijel, H., Malley, C. S., Sinha, B., Cooper, O. R., Schultz, M. G., Neufeld, H. S., David, S. D., Sharps, K., Feng, Z., Gerosa, G., Harmens, H., Kobayashi, K., Saxena, P., Paoletti, E., Sinha, V., & Xu, X. (2018). Tropospheric ozone assessment report: Present-day tropospheric ozone distribution and trends relevant to vegetation. *Elementa: Science of the Anthropocene*, *6*, 47.
- Milović, M., Kebert, M., & Orlović, S. (2021). How mycorrhizas can help forests to cope with ongoing climate change? *Sumarski List*, 145(5– 6), 279–286.
- Mitchell, M. J., & Likens, G. E. (2011). Watershed sulfur biogeochemistry: Shift from atmospheric deposition dominance to climatic regulation. Environmental Science & Technology, 45, 5267–5271.
- Monks, P. S., Archibald, A. T., Colette, A., Cooper, O., Coyle, M., Derwent, R., Fowler, D., Granier, C., Law, K. S., Mills, G. E., & Stevenson, D. S. (2015). Tropospheric ozone and its precursors from the urban to the global scale fromair quality to short-lived climate forcer. *Atmospheric Chemistry and Physics*, 15, 8889–8973.
- Moura, B. B., Alves, E. S., Marabesi, M. A., Souza, S. R., Schaub, M., & Vollenweider, P. (2018). Ozone affects leaf physiology and causes injury to foliage of native tree species from the tropical Atlantic Forest of southern Brazil. *Science of the Total Environment*, 610, 912–925.
- Moura, B. B., Alves, E. S., Souza, S. R., Domingos, M., & Vollenweider, P. (2014). Ozone phytotoxic potential with regard to fragments of the Atlantic semi-deciduous Forest downwind of Sao Paulo. *Brazil. Environmental Pollution*, 192, 65–73.
- Mozgeris, G., Brukas, V., Pivoriūnas, N., Činga, G., Makrickienė, E., Byčenkienė, S., Marozas, V., Mikalajūnas, M., Dudoitis, V., Ulevičius,

LEY- 🚍 Global Change Biology

V., & Augustaitis, A. (2019). Spatial pattern of climate change effects on lithuanian forestry. *Forests*, 10(9), 809.

- Mushinski, R. M., Phillips, R. P., Payne, Z. C., Abney, R. B., Jo, I., Fei, S., Pusedef, S. E., White, J. R., Rusch, D. B., & Raff, J. D. (2019). Microbial mechanisms and ecosystem flux estimation for aerobic NOy emissions from deciduous forest soils. *Proceedings of the National Academy of Sciences of the United States of America*, 116(6), 2138–2145.
- Myhre, G., Shindell, D., Bréon, F.-M., Collins, W., Fuglestvedt, J., Huang, J., Koch, D., Lamarque, J.-F., Lee, D., Mendoza, B., Nakajima, T., Robock, A., Stephens, G., Takemura, T., & Zhang, H. (2013). Anthropogenic and natural radiative forcing. In T. F. Stocker, D. Qin, G.-K. Plattner, M. Tignor, S. K. Allen, J. Doschung, A. Nauels, Y. Xia, V. Bex, & P. M. Midgley (Eds.), *Climate change 2013: The physical science basis. Contribution of working group I to the fifth assessment report of the intergovernmental panel on climate change* (pp. 659–740). Cambridge University Press. https://doi.org/10.1017/CBO97 81107415324.018
- Naidoo, S., Slippers, B., Plett, J. M., Coles, D., & Oates, C. N. (2019). The road to resistance in forest trees. Frontiers In Plant. Science, 29(10), 273. https://doi.org/10.3389/fpls.2019.00273
- Nakahara, O., Takahashi, M., Sase, H., Yamada, T., Matsuda, K., Ohizumi, T., Fukuhara, H., Inoue, T., Takahashi, A., Kobayashi, H., Hatano, R., & Hakamata, T. (2010). Soil and stream water acidification in a forested catchment in central Japan. *Biogeochemistry*, 97, 141–158.
- Niinemets, Ü. (2010). Responses of forest trees to single and multiple environmental stresses from seedlings to mature plants: Past stress history, stress interactions, tolerance and acclimation. Forest Ecology and Management, 260, 1623–1639.
- Nilsson, J. (1988). Critical loads for sulphur and nitrogen. In P. Mathy (Ed.), Air pollution and ecosystems (pp. 85–91). Springer.
- Noce, S., Collalti, A., & Santini, M. (2017). Likelihood of changes in forest species suitability, distribution, and diversity under future climate: The case of Southern Europe. *Ecology and Evolution*, 7(22), 9358–9375.
- Ohara, T., Akimoto, H., Kurokawa, J., Horii, N., Yamaji, K., Yan, X., & Hayasaka, T. (2007). An Asian emission inventory of anthropogenic emission sources for the period 1980–2020. *Atmospheric Chemistry* and Physics, 7, 4419–4444.
- Ohashi, S., Kuroda, K., Takano, T., Suzuki, Y., Fujiwara, T., Abe, H., Kagawa, A., Sugiyama, M., Kubojima, Y., Zhang, C., & Yamamoto, K. (2017). Temporal trends in ¹³⁷Cs concentrations in the bark, sapwood, heartwood, and whole wood of four tree species in Japanese forests from 2011 to 2016. *Journal of Environmental Radioactivity*, 178-179, 335-342.
- Oksanen, E., & Kontunen-Soppela, S. (2021). Plants have different strategies to defend against air pollutants. *Current Opinion in Environmental Science & Health*, 19, 100222.
- Paoletti, E., Alivernini, A., Anav, A., Badea, O., Carrari, E., Chivulescu, S., Conte, A., Ciriani, M. L., Dalstein-Richier, L., De Marco, A., Fares, S., Fasano, G., Giovannelli, A., Lazzara, M., Leca, S., Materassi, A., Moretti, V., Pitar, D., Popa, I., ... Hoshika, Y. (2019). Toward stomatalflux based forest protection against ozone: The MOTTLES approach. Science of the Total Environment, 691, 516–527.
- Paoletti, E., Bytnerowicz, A., Andersen, C., Augustaitis, A., Ferretti, M., Grulke, N., Gunthardt-Goerg, M. S., Innes, J., Johnson, D., Karnosky, D., Luangjame, J., Matyssek, R., McNulty, S., Muller-Starck, G., Musselman, R., & Percy, K. (2007). Impacts of air pollution and climate change on forest ecosystems—Emerging research needs. *The Scientific World Journal*, *7*, 1–8.
- Parent, M. B., & Verbyla, D. (2010). The browning of Alaska's boreal forest. Remote Sensing, 2(12), 2729–2747.
- Parrent, J. L., & Vilgalys, R. (2007). Biomass and compositional responses of ectomycorrhizal fungal hyphae to elevated CO₂ and nitrogen fertilization. New Phytologist, 176, 164–174.

- Pastorello, G. Z., Trotta, C., Canfora, E., Chu, H., Christianson, D., Cheah, Y. W., Poindexter, C., Chen, J., Elbashandy, A., Humphrey, M., Isaac, P., & Papale, D. (2020). The FLUXNET2015 dataset and the ONEFlux processing pipeline for eddy covariance data. *Scientific Data*, 7, 225. https://doi.org/10.1038/s41597-020-0534-3
- Pecchi, M., Marchi, M., Burton, V., Giannetti, F., Moriondo, M., Bernetti, I., Bindi, M., & Chirici, G. (2019). Species distribution modelling to support forest management. A literature review. *Ecological Modelling*, 411, 108817.
- Peláez, L. M. G., Santos, J. M., Albuquerque, T. T. A., Reis, N. C., Jr., Andreão, W. L., & Andrade, M. F. (2020). Air quality status and trends over large cities in South America. *Environmental Science & Policy*, 114, 422–435.
- Pellegrini, A. F. A., Refsland, T., Averill, C., Terrer, C., Staver, A. C., Brockway, D. G., Caprio, A., Clatterbuck, W., Coetsee, C., Haywood, J. D., Hobbie, S. E., Hoffmann, W. A., Kush, J., Lewis, T., Moser, W. K., Overby, S. T., Patterson, W. A., Peay, K. G., Reich, P. B., ... Jackson, R. B. (2021). Decadal changes in fire frequencies shift tree communities and functional traits. *Nature Ecology & Evolution*, *5*, 504–512.
- Peng, X., Sonne, C., Lam, S. S., Sik Ok, Y., & Alstrup, A. K. O. (2020). The ongoing cut-down of the Amazon rainforest threatens the climate and requires global tree planting projects: A short review. *Environmental Research*, 181, 108887.
- Peñuelas, J., Poulter, B., Sardans, J., Ciais, P., van der Velde, M., Bopp, L., Boucher, O., Godderis, Y., Hinsinger, P., Llusia, J., & Nardin, E. (2013). Human-induced nitrogen-phosphorus imbalances alter natural and managed ecosystems across the globe. *Nature Communications*, 4(1), 2934.
- Peñuelas, J., & Staudt, M. (2010). BVOCs and global change. Trends in Plant Science, 15, 133–144.
- Perera, A. H., Sturtevant, B. R., & Buse, L. J. (2015). Simulation modeling of forest landscape disturbances. Springer International Publishing.
- Perino, A., Pereira, H. M., Navarro, L. M., Fernández, N., Bullock, J. M., Ceauşu, S., Cortés-Avizanda, A., van Klink, R., Kuemmerle, T., Lomba, A., Pe'er, G., & Wheeler, H. C. (2019). Rewilding complex ecosystems. *Science*, 364(6438), eaav5570.
- Pliūra, A., Jankauskienė, J., Bajerkevičienė, G., Lygis, V., Suchockas, V., Labokas, J., & Verbylaitė, R. (2019). Response of juveniles of seven forest tree species and their populations to different combinations of simulated climate change-related stressors: Springfrost, heat, drought, increased UV radiation and ozone concentration under elevated CO₂ level. Journal of Plant Research, 132, 789-811.
- Pope, R. J., Arnold, S. R., Chipperfield, M. P., Reddington, C. L. S., Butt, E. W., Keslake, T. D., Feng, W., Latter, B. G., Kerridge, B. J., Siddans, R., Rizzo, L., Artaxo, P., Sadiq, M., & Tai, A. P. K. (2019). Substantial increases in Eastern Amazon and Cerrado biomass burning-sourced tropospheric ozone. *Geophysical Research Letters*, 46, 1–22.
- Porté, A., & Bartelink, H. H. (2002). Modelling mixed forest growth: A review of models for forest management. *Ecological Modelling*, 150, 141–188.
- Pourret, O., & Bollinger, J. C. (2018). "Heavy metal"–What to do now: To use or not to use? *Science of the Total Environment*, 610-611, 419-420.
- Pulford, I. D., & Watson, C. (2003). Phytoremediation of heavy metalcontaminated land by trees—A review. *Environment International*, 29, 529–540.
- Qiao, Y., Feng, J., Liu, X., Wang, W., Zhang, P., & Zhu, L. (2016). Surface water pH variations and trends in China from 2004 to 2014. *Environmental Monitoring and Assessment*, 188, 443.
- Qiu, Y., Guo, L., Xu, X., Zhang, L., Zhang, K., Chen, M., Zhao, Y., Burkey, K. O., Shew, H. D., Zobel, R. W., Zhang, Y., & Hu, S. (2021). Warming and elevated ozone induce tradeoffs between fine roots and mycorrhizal fungi and stimulate organic carbon decomposition. *Science Advances*, 7(28), 1–10.

Global Change Biology -WILEY

- Reis, C. R. G., Pacheco, F. S., Reed, S. C., Tejada, G., Nardoto, G. B., Forti, M. C., & Ometto, J. P. (2020). Biological nitrogen fixation across major biomes in Latin America: Patterns and global change effects. *Science of The Total Environment*, 746, 140998.
- Rinnan, R., & Albers, C. N. (2020). Soil uptake of volatile organic compounds: Ubiquitous and underestimated? JGR Biogeosciences, 125, e2020JG005773.
- Rizzetto, S., Belyazid, S., Gégout, J.-C., Nicolas, M., Alard, D., Corcket, E., Gaudio, N., Sverdrup, H., & Probst, A. (2016). Modelling the impact of climate change and atmospheric N deposition on French forests biodiversity. *Environmental Pollution*, 213, 1016–1027.
- Rockström, J., Steffen, W., Noone, K., Persson, Å., Chapin, F. S., III, Lambin, E. F., Lenton, T. M., Scheffer, M., Folke, C., Schellnhuber, H. J., Nykvist, B., de Wit, C. A., Hughes, T., van der Leeuw, S., Rodhe, H., Sörlin, S., Snyder, P. K., Costanza, R., Svedin, U., ... Foley, J. A. (2009). A safe operating space for humanity. *Nature*, 461, 472–475.
- Rodman, K. C., Andrus, R. A., Veblen, T. T., & Hart, S. J. (2021). Disturbance detection in landsat time series is influenced by tree mortality agent and severity, not by prior disturbance. *Remote Sensing of Environment*, 254, 112244.
- Rogers, B. M., Solvik, K., Hogg, E. H., Ju, J., Masek, J. G., Michaelian, M., Berner, L. T., & Goetz, S. J. (2018). Detecting early warning signals of tree mortality in boreal North America using multiscale satellite data. *Global Change Biology*, 24(6), 2284–2304. https://doi. org/10.1111/gcb.14107
- Saitanis, C. J., Agathokleous, E., Burkey, K., & Hung, Y. T. (2020). Chapter 8. Ground level ozone profile and the role of plants as sources and sinks. In Y. T. Hung, L. K. Wang, & N. Shammas (Eds.), Handbook of environment and waste management, Vol. 3: Acid rain and greenhouse gas pollution control (pp. 281–324). World Scientific Publishing Co. Inc.
- Saitanis, C. J., Sicard, P., De Marco, A., Feng, Z., Paoletti, E., & Agathokleous, E. (2020). On the atmospheric ozone monitoring methodologies. *Current Opinion in Environmental Science & Health*, 18, 40–46.
- Salojärvi, J., Smolander, O.-P., Nieminen, K., Rajaraman, S., Safronov, O., Safdari, P., Lamminmäki, A., Immanen, J., Lan, T., Tanskanen, J., & Rastas, P. (2017). Genome sequencing and population genomic analyses provide insights into the adaptive landscape of silver birch. *Nature Genetics*, 49, 904–912.
- Sandermann, H., Wellburn, A. R., & Heath, R. L. (1997). Forest decline and ozone: Synopsis. Springer.
- Santini, M., Collalti, A., & Valentini, R. (2014). Climate change impacts on vegetation and water cycle in the Euro-Mediterranean region, studied by a likelihood approach. *Regional Environmental Change*, 14(4), 1405–1418.
- Sardans, J., Alonso, R., Carnicer, J., Fernández-Martínez, M., Vivanco, M. G., & Peñuelas, J. (2016). Factors influencing the foliar elemental composition and stoichiometry in forest trees in Spain. *Perspectives* in *Plant Ecology, Evolution and Systematics*, 18, 52–69.
- Sase, H., Saito, T., Takahashi, M., Morohashi, M., Yamashita, N., Inomata, Y., Ohizumi, T., & Nakata, M. (2021). Transboundary air pollution reduction rapidly reflected in stream water chemistry in forested catchment on the Sea of Japan coast in central Japan. Atmospheric Environment, 248, 118223.
- Sase, H., Takahashi, M., Matsuda, K., Sato, K., Tanikawa, T., Yamashita, N., Ohizumi, T., Ishida, T., Kamisako, M., Kobayashi, R., Uchiyama, S., Saito, T., Morohashi, M., Fukuhara, H., Kaneko, S., Inoue, T., Yamada, T., Takenaka, C., Tayasu, I., ... Ohta, S. (2019). Response of river water chemistry to changing atmospheric environment and sulfur dynamics in a forested catchment in central Japan. *Biogeochemistry*, 142, 357–374.
- Sase, H., Yamashita, N., Luangjame, J., Garivait, H., Kietvuttinon, B., Visaratana, T., Kamisako, M., Kobayashi, R., Ohta, S., Shindo, J., Hayashi, K., Toda, H., & Matsuda, K. (2017). Alkalinization and acidification of stream water with changes in atmospheric deposition in a tropical dry evergreen forest of northeastern Thailand. *Hydrological Processes*, 31, 836–846.

- Schaub, M., Häni, M., Calatayud, V., Ferretti, M., & Gottardini, E. (2020). Ozone concentrations are decreasing but exposure remains high in European forests ICP Forests Brief. ICP Forests.
- Schindler, T., Mander, Ü., Machacova, K., Espenberg, M., Krasnov, D., Escuer-Gatius, J., Veber, G., Pärn, J., & Soosaar, K. (2020). Shortterm flooding increases CH₄ and N₂O emissions from trees in a riparian forest soil-stem continuum. *Scientific Reports*, 10, 3204.
- Schlutow, A., Schröder, W., & Scheuschner, T. (2021). Assessing the relevance of atmospheric heavy metal deposition with regard to ecosystem integrity and human health in Germany. *Environmental Science Eurrope*, 33, 7.
- Schmitz, A., Sanders, T. G. M., Bolte, A., Bussotti, F., Dirnböck, T., Johnson, J., Peñuelas, J., Pollastrini, M., Prescher, A.-K., Sardans, J., Verstraeten, A., & de Vries, W. (2019). Responses of forest ecosystems in Europe to decreasing nitrogen deposition. *Environmental Pollution*, 244, 980–994.
- Schultz, M. G., Schröder, S., Lyapina, O., Cooper, O. R., Galbally, I., Petropavlovskikh, I., Von Schneidemesser, E., Tanimoto, H., Elshorbany, Y., Naja, M., Seguel, R. J., Dauert, U., Eckhardt, P., Feigenspan, S., Fiebig, M., Hjellbrekke, A. G., Hong, Y. D., Kjeld, P. C., Koide, H., ... Zhiqiang, M. (2017). Tropospheric Ozone Assessment Report: Database and metrics data of global surface ozone observations. *Elementa*, *5*, 58.
- Schwede, D. B., Simpson, D., Tan, J., Fu, J. S., Dentener, F., Du, E., & Vries, W. (2018). Spatial variation of modelled total, dry and wet nitrogen deposition to forests at global scale. *Environmental Pollution*, 243, 1287–1301.
- Serengil, Y., Augustaitis, A., Bytnerowicz, A., Grulke, N., Kozovitz, A. R., Matyssek, R., Müller-Starck, G., Schaub, M., Wieser, G., Aydin Coskun, A., & Paoletti, E. (2011). Adaptation of forest ecosystems to air pollution and climate change: A global assessment on research priorities. *iForest-Biogeosciences and Forestry*, *4*, 44–48.
- Shestakov, A. L., Filippov, B. Y., Zubrii, N. A., Klemola, T., Zezin, I., Zverev, V., Zvereva, E. L., & Kozlov, M. V. (2020). Doubling of biomass production in European boreal forest trees by a four-year suppression of background insect herbivory. *Forest Ecology and Management*, 462, 117992. https://doi.org/10.1016/j.foreco.2020.117992
- Shi, C., Watanabe, T., & Koike, T. (2017). Leaf stoichiometry of deciduous tree species in different soils exposed to free-air O₃ enrichment over two growing seasons. *Environmental and Experimental Botany*, 138, 148–163.
- Shifley, S. R., He, H. S., Lischke, H., Wang, W. J., Jin, W., Gustafson, E. J., Thompson, J. R., Thompson, F. R., Dijak, W. D., & Yang, J. (2017). The past and future of modeling forest dynamics: From growth and yield curves to forest landscape models. *Landscape Ecology*, *32*, 1307–1325.
- Sicard, P. (2021). Ground-level ozone over time: An observation-based global overview. Current Opinion in Environmental Science & Health, 19, 100226.
- Sicard, P., Agathokleous, E., Araminiene, V., Carrari, E., Hoshika, Y., De Marco, A., & Paoletti, E. (2018). Should we see urban trees as effective solutions to reduce increasing ozone levels in cities? *Environmental Pollution*, 243A, 163–176.
- Sicard, P., Anav, A., De Marco, A., & Paoletti, E. (2017). Projected global ground-level ozone impacts on vegetation under different emission and climate scenarios. *Atmospheric Chemistry and Physics*, 17, 12177–12196.
- Sicard, P., Augustaitis, A., Belyazid, S., Calfapietra, C., De Marco, A., Fenn, M., Bytnerowicz, A., Grulke, N., He, S., Matyssek, R., & Serengil, Y. (2016). Global topics and novel approaches in the study of air pollution, climate change and forest ecosystems. *Environmental Pollution*, 213, 977–987.
- Sicard, P., De Marco, A., Carrari, E., Dalstein-Richier, L., Hoshika, Y., Badea, O., Pitar, D., Fares, S., Conte, A., Popa, I., & Paoletti, E. (2020). Epidemiological derivation of flux-based critical levels for visible ozone injury in European forests. *Journal of Forestry Research*, 31, 1509–1519.
- Sicard, P., De Marco, A., Carrari, E., Hoshika, Y., & Paoletti, E. (2021). Testing visible ozone injury within a Light Exposed Sampling Site as

🚍 Global Change Biology

a proxy for ozone risk assessment for European forests. *Journal of Forestry Research*, 32, 1351–1359.

- Sicard, P., De Marco, A., Dalstein-Richier, L., Tagliaferro, F., Renou, C., & Paoletti, E. (2016). An epidemiological assessment of stomatal ozone flux-based critical levels for visible ozone injury in southern European forests. *Science of the Total Environment*, 541, 729–741.
- Silfver, T., Heiskanen, L., Aurela, M., Myller, K., Karhu, K., Meyer, N., Oksanen, E., Rousi, M., & Mikola, J. (2020). Insect herbivory control of Subarctic ecosystem CO₂ exchange in present and future climates. *Nature Communications*, 11, 2529.
- Simard, S. (Ed.). (2010). Climate change and variability. IntechOpen. https://doi.org/10.5772/1743
- Šimpraga, M., Ghimire, R. P., Van Der Straeten, D., Blande, J. D., Kasurinen, A., Sorvari, J., Holopainen, T., Adriaenssens, S., Holopainen, J. K., & Kivimäenpää, M. (2019). Unravelling the functions of biogenic volatiles in boreal and temperate forest ecosystems. *European Journal* of Forest Research, 138, 763–787.
- Sniezko, R. A., & Koch, J. (2017). Breeding trees resistant to insects and diseases: Putting theory into application. *Biological Invasions*, 19, 3377–3400.
- Souza, M. A., Pacheco, F. S., Palandi, J. A. L., Forti, M. C., Campos, L. A. M., Ometto, J. P. H. B., Reis, D. C. O., & Carvalho Junior, J. A. (2020). Atmospheric concentrations and dry deposition of reactive nitrogen in the state of São Paulo, Brazil. *Atmospheric Environment*, 230, 117502.
- Stankevich, S. A., Kozlova, A. A., Piestova, I. O., & Lubskyi, M. S. (2017). Leaf area index estimation of forest using sentinel-1 C-band SAR data. In 2017 IEEE microwaves, Radar and Remote Sensing Symposium (MRRS) (pp. 253–256). IEEE.
- Steffen, W., Richardson, K., Rockström, J., Cornell, S., Fetzer, I., Bennett, E., Biggs, R., Carpenter, S. R., de Wit, C., Folke, C., Mace, G. M., Persson, L. M., Veerabhadran, R., Reyers, B., & Sörlin, S. (2015). Planetary Boundaries: Guiding human development on a changing planet. *Science*, 347, 1259855.
- Stoddard, J. L., Jeffries, D. S., Lükewille, A., Clair, T. A., Dillon, P. J., Driscoll, C. T., Forsius, M., Johannessen, M., Kahl, J. S., Kellogg, J. H., Kemp, A., Mannio, J., Monteith, D. T., Murdoch, P. S., Patrick, S., Rebsdorf, A., Skjelkvåle, B. L., Stainton, M. P., Traaen, T., ... Wilander, A. (1999). Regional trends in aquatic recovery from acidification in North America and Europe. *Nature*, 401, 575–578.
- Strand, P., Sundell-Bergman, S., Brown, J. E., & Dowdall, M. (2017). On the divergences in assessment of environmental impacts from ionising radiation following the Fukushima accident. *Journal of Environmental Radioactivity*, 169–170, 159–173.
- Suchara, I., Sucharova, J., Hola, M., Pilatova, H., & Rulik, P. (2016). Longterm retention of ¹³⁷Cs in three forest soils with different soil properties. *Journal of Environmental Radioactivity*, 158–159, 102–113.
- Sugai, T., Yannan, W., Watanabe, T., Satoh, F., Qu, L., & Koike, T. (2019). Salt stress reduced the seedling growth of two larch species under elevated ozone. Frontiers in Forests and Global Change, 2, 53.
- Sverdrup, H., & De Vries, W. (1994). Calculating critical loads for acidity with the simple mass balance method. Water, Air, & Soil Pollution, 72, 143–162.
- Takahashi, M., Feng, Z., Mikhailova, T. A., Kalugina, O. V., Shergina, O. V., Larisa, V., Afanasieva, K. J., Heng, R., Majid, N. M. A., & Sase, H. (2020). Air pollution monitoring and tree and forest decline in East Asia: A review. *Science of the Total Environment*, 742, 140288.
- Talhelm, A. F., Pregitzer, K. S., Kubiske, M. E., Zak, D. R., Campany, C. E., Burton, A. J., Dickson, R. E., Hendrey, G. R., Isebrands, J. G., Lewin, K. F., Nagy, J., & Karnosky, D. F. (2014). Elevated carbon dioxide and ozone alter productivity and ecosystem carbon content in northern temperate forests. *Global Change Biology*, 20, 2492–2504. https://doi. org/10.1111/gcb.12564
- Tamaoki, M. (2016). Studies on radiation effects from the Fukushima nuclear accident on wild organisms and ecosystems. Global Environmental Research, 20, 73–82.

- Tănase, M. A., Villard, L., Pitar, D., Apostol, B., Petrila, M., Chivulescu, S., Leca, S., Borlaf-Mena, I., Pascu, I. S., Dobre, A. C., Pitar, D., Guiman, G., Lorent, A., Anghelus, C., Ciceu, A., Nedea, G., Stanculeanu, R., Popescu, F., Aponte, C., & Badea, O. (2019). SYNTHETIC APERTURE RADAR sensitivity to forest changes: A simulations-based study for the Romanian forests. *Science of the Total Environment, 689*, 1104–1114.
- Tani, A., & Mochizuki, T. (2021). Review: Exchanges of volatile organic compounds between terrestrial ecosystems and the atmosphere. *Journal of Agricultural Meteorology*, 77, 66–80.
- Tenkanen, A., Keski-Saari, S., Salojärvi, J., Oksanen, E., Keinänen, M., & Kontunen-Soppela, S. (2020). Differences in growth and gas exchange between southern and northern provenances of silver birch (*Betula pendula*) in northern Europe. *Tree Physiology*, 40, 198–214.
- Terada, H., Nagai, H., Tsuduki, K., Furuno, A., Kadowaki, M., & Kakefuda, T. (2020). Refinement of source term and atmospheric dispersion simulations of radionuclides during the Fukushima Daiichi Nuclear Power Station accident. *Journal of Environmental Radioactivity*, 213, 106104.
- Terrer, C., Jackson, R. B., Prentice, I. C., Keenan, T. F., Kaiser, C., Vicca, S., Fisher, J. B., Reich, P. B., Stocker, B. D., Hungate, B. A., Penuelas, J., McCallum, I., Soudzilovskaia, N. A., Cernusak, L. A., Talhelm, A. F., Sundert, K. V., Piao, S., Newton, P. C. D., Hovenden, M. J., ... Franklin, O. (2019). Nitrogen and phosphorus constrain the CO₂ fertilization of global plant biomass. *Nature Climate Change*, *9*, 684–689.
- Tian, D., Du, E., Jiang, L., Ma, S., Zeng, W., Zou, A., Feng, C., Xu, L., Xing, A., Wang, W., & Zheng, C. (2018). Responses of forest ecosystems to increasing N deposition in China: A critical review. *Environmental Pollution*, 243, 75–86.
- Torres, P., Rodes-Blanco, M., Viana-Soto, A., Nieto, H., & García, M. (2021). The role of remote sensing for the assessment and monitoring of forest health: A systematic evidence synthesis. *Forests*, 12, 1134.
- Tørseth, K., Aas, W., Breivik, K., Fjæraa, A. M., Fiebig, M., Hjellbrekke, A. G., Lund, M. C., Solberg, S., & Yttri, K. E. (2012). Introduction to the European Monitoring and Evaluation Programme (EMEP) and observed atmospheric composition change during 1972–2009. *Atmospheric Chemistry and Physics*, 12, 5447–5481.
- Tóth, G., Hermann, T., Szatmári, G., & Pásztor, L. (2016). Maps of heavy metals in the soils of the European Union and proposed priority areas for detailed assessment. Science of the Total Environment, 565, 1054–1062.
- Tracy, S. R., Lilleskov, N. K. A., Postma, J. A., Fassbender, H., Wasson, A., & Watt, M. (2020). Crop improvement from phenotyping roots: Highlights reveal expanding opportunities. *Trends in Plant Science*, 25(1), 105–118.
- United Nations (Ed.). (2000). Sources and effects of ionizing radiation: United Nations Scientific Committee on the Effects of Atomic Radiation: UNSCEAR 2000 report to the General Assembly, with scientific annexes. United Nations.
- United States Federal Register. (2015). Federal Register, Vol. 80, No. 225, Monday, November 23, 2015, Notices.
- Uppala, S. M., Kallberg, P. W., Simmons, A. J., Andrae, U., Da Costa Bechtold, V., Fiorino, M., Gibson, J. K., Haseler, J., Hernandez, A., Kelly, G. A., & Li, X. (2005). The ERA-40 re-analysis. *Quarterly Journal of the Royal Meteorological Society*, 131(612), 2961–3012.
- Urban, M. C. (2015). Accelerating extinction risk from climate change. *Science*, 348(6234), 571–573.
- Urban, M. C., Bocedi, G., Hendry, A. P. P., Mihoub, J.-B., Pe'er, G., Singer,
 A., Bridle, J. R., Crozier, L. G., de Meester, L., Godsoe, W., Gonzalez,
 A., Hellmann, J. J., Holt, R. D., Huth, A., Johst, K., Krug, C. B.,
 Leadley, P. W., Palmer, S. C. F., Pantel, J. H., ... Travis, J. M. J. (2016).
 Improving the forecast for biodiversity under climate change. *Science*, 353(6304), aad8466.
- van der Linde, S., Suz, L. M., Orme, C., David, L., Cox, F., Andreae, H., Asi, E., Atkinson, B., Benham, S., Carroll, C., Cools, N., & De Vos, B.

I FY-

Global Change Biology -WILE

(2018). Environment and host as large-scale controls of ectomycorrhizal fungi. *Nature*, *558*, 243–248.

- Varghese, A., Ticktin, T., Mandle, L., & Nath, S. (2015). Assessing the effects of multiple stressors on the recruitment of fruit harvested trees in a Tropical Dry Forest, Western Ghats, India. *PLoS One*, 10(3), e0119634.
- Vuorenmaa, J., Augustaitis, A., Beudert, B., Clarke, N., de Wit, H. A., Dirnböck, T., Frey, J., Forsius, M., Indriksone, I., Kleemolaa, S., Kobler, J., Krám, P., Lindroos, A.-J., Lundin, L., Ruoho-Airola, T., Ukonmaanaho, L., & Váňa, M. (2017). Long-term sulphate and inorganic nitrogen mass balance budgets in European ICP Integrated Monitoring catchments (1990–2012). Ecological Indicators, 76, 15–29.
- Wamelink, G. W. W., Mol-Dijkstra, J. P., Reinds, G. J., Voogd, J. C., Bonten, L. T. C., Posch, M., Hennekens, S. M., & De Vries, W. (2020). Prediction of plant species occurrence as affected by nitrogen deposition and climate change on a European scale. *Environmental Pollution*, 266(2), 115257.
- Wang, X., Qu, L., Mao, Q., Watanabe, M., Hoshika, Y., Koyama, A., Kawaguchi, K., Tamai, Y., & Koike, T. (2015). Ectomycorrhizal colonization and growth of the hybrid larch F1 under elevated CO₂ and O₃. Environmental Pollution, 197, 116–126.
- Watanabe, M., Hoshika, Y., Koike, T., & Izuta, T. (2017). Combined effects of ozone and other environmental factors on Japanese trees. In T. Izuta (Ed.), Air pollution impacts on plant in East Asia (pp. 101–110). Springer.
- Watanabe, Y., Ichikawa, S., Kubota, M., Hoshino, J., Kubota, Y., Maruyama, K., Fuma, S., Kawaguchi, I., Yoschenko, V. I., & Yoshida, S. (2015). Morphological defects in native Japanese fir trees around the Fukushima Daiichi Nuclear Power Plant. *Scientific Reports*, 5, 13232.
- Wei, W., Cheng, S., Li, G., Wang, G., & Wang, H. (2014). Characteristics of ozone and ozone precursors (VOCs and NOx) around a petroleum refinery in Beijing, China. *Journal of Environmental Sciences*, 26, 332–342.
- Wenig, M., Ghirardo, A., Sales, J. H., Pabst, E. S., Breitenbach, H. H., Antritter, F., Weber, B., Lange, B., Lenk, M., Cameron, R. K., & Schnitzler, J. P. (2019). Systemic acquired resistance networks amplify airborne defense cues. *Nature Communications*, 10, 3813.
- Wieder, W. R., Cleveland, C. C., Smith, W. K., & Todd-Brown, K. (2015). Future productivity and carbon storage limited by terrestrial nutrient availability. *Nature Geoscience*, 8(6), 441–444.
- Wiley, E., King, C. M., & Landhäusser, S. M. (2020). Identifying the relevant carbohydrate storage pools available for remobilization in aspen roots. *Tree Physiology*, *39*, 1109–1120.
- WMO, GAW. (2003). Aerosol measurement procedures, guidelines and recommendations. GAW report.
- Xie, D., Si, G., Zhang, T., Mulder, J., & Duan, L. (2018). Nitrogen deposition increases N_2O emission from an N-saturated subtropical forest in southwest China. *Environmental Pollution*, 243, 1818–1824.
- Yao, Z., Zheng, X., Xie, B., Liu, C., Mei, B., Dong, H., Butterbach-Bahl, K., & Zhu, J. (2009). Comparison of manual and automated chambers for field measurements of N₂O, CH₄, CO₂ fluxes from cultivated land. Atmospheric Environment, 43(11), 1888–1896.
- Yoschenko, V., Nanba, K., Yoshida, S., Watanabe, Y., Takase, T., Sato, N., & Keitoku, K. (2016). Morphological abnormalities in Japanese red pine (*Pinus densiflora*) at the territories contaminated as a result of the accident at Fukushima Dai-Ichi Nuclear Power Plant. Journal of Environmental Radioactivity, 165, 60–67.
- Yoschenko, V. I., Kashparov, V. A., Melnychuk, M. D., Levchuk, S. E., Bondar, Y. O., Lazarev, M., Yoschenko, M. I., Farfán, E. B., & Jannik, G. T. (2011). Chronic irradiation of Scots pine trees (*Pinus sylvestris*) in the Chernobyl Exclusion Zone: Dosimetry and radiobiological effects. *Health Physics*, 101, 393–408.
- Yoshida, N., & Takahashi, Y. (2012). Land-surface contamination by radionuclides from the Fukushima Daiichi nuclear power plant accident. *Elements*, 8(3), 201–206.

- Yu, H., & Blande, J. D. (2021). Diurnal variation in BVOC emission and CO₂ gas exchange from above- and belowground parts of two coniferous species and their responses to elevated O₃. Environmental Pollution, 278, 116830.
- Yue, C., Cui, K., Duan, J., Wu, X., Rodriguez, C., Fu, H., Deng, T., Zhang, S., Liu, J., Guo, Z., Xi, B., & Cao, Z. (2021). The retention characteristics for water-soluble and water-insoluble particulate matter of five tree species along an air pollution gradient in Beijing, China. *Science* of the Total Environment, 767, 145497.
- Yue, X., & Unger, N. (2018). Fire air pollution reduces global terrestrial productivity. *Nature Communications*, 9, 5413.
- Zaehle, S., Friedlingstein, P., & Friend, A. D. (2010). Terrestrial nitrogen feedbacks may accelerate future climate change. *Geophysical Research Letters*, *37*, L01401.
- Zang, M. G., Zhou, Z. K., Chen, W. Y., Slik, J. W. F., Cannon, C. H., & Raes, N. (2012). Using species distribution modeling to improve conservation and land use planning of Yunnan, China. *Biological Conservation*, 153, 257–264.
- Zhang, M., Wang, W., Tang, L., Heenan, M., Wang, D., & Xu, Z. (2021). Impacts of prescribed burning on urban forest soil: Minor changes in net greenhouse gas emissions despite evident alterations of microbial community structures. *Applied Soil Ecology*, 158, 103780.
- Zheng, B., Tong, D., Li, M., Liu, F., Hong, C., Geng, G., Li, H., Li, X., Peng, L., Qi, J., Yan, L., Zhang, Y., Zhao, H., Zheng, Y., He, K., & Zhang, Q. (2018). Trends in China's anthropogenic emissions since 2010 as the consequence of clean air actions. *Atmospheric Chemistry and Physics*, *18*, 14095–14111.
- Zhong, Q., Shen, H., Yun, X., Chen, Y., Ren, Y., Xu, H., Shen, G., Du, W., Meng, J., Li, W., Ma, J., & Tao, S. (2020). Global sulfur dioxide emissions and the driving forces. *Environmental Science & Technology*, 54, 6508–6517.
- Zvereva, E. L., & Kozlov, M. V. (2006). Consequences of simultaneous elevation of carbon dioxide and temperature for plant-herbivore interactions: A meta-analysis. *Global Change Biology*, 12, 27-41.
- Zvereva, E. L., & Kozlov, M. V. (2010). Responses of terrestrial arthropods to air pollution: A meta-analysis. *Environmental Science and Pollution Research*, 17, 297–311.
- Zvereva, E. L., Roitto, M., & Kozlov, M. V. (2010). Growth and reproduction of vascular plants under pollution impact: A synthesis of existing knowledge. *Environmental Reviews*, 18, 355–367.
- Zvereva, E. L., Toivonen, E., & Kozlov, M. V. (2008). Changes in species richness of vascular plants under pollution impact: A global perspective. *Global Ecology and Biogeography*, 17, 305–319.
- Zvereva, E. L., Zverev, V. E., & Kozlov, M. V. (2012). Little strokes fell great oaks: Minor but chronic herbivory substantially reduces birch growth. Oikos, 121, 2036–2043.

SUPPORTING INFORMATION

Additional supporting information may be found in the online version of the article at the publisher's website.

How to cite this article: De Marco, A., Sicard, P., Feng, Z., Agathokleous, E., Alonso, R., Araminiene, V., Augustatis, A., Badea, O., Beasley, J. C., Branquinho, C., Bruckman, V. J., Collalti, A., David-Schwartz, R., Domingos, M., Du, E., Garcia Gomez, H., Hashimoto, S., Hoshika, Y., Jakovljevic, T. ... Paoletti, E. (2022). Strategic roadmap to assess forest vulnerability under air pollution and climate change. *Global Change Biology*, *28*, 5062–5085. <u>https://doi.org/10.1111/</u> gcb.16278